A few other notes that may be of use.

Essential List 6 Literacy Contracts - Using List 6 Words

-'Online Version' means that the worksheet is done solely on the computer using Microsoft WORD programme.

-Except for the listed words and sentences, the main point is for the child to get used to the actual list words rather than it being about getting all the spelling correct (depending on their ability).

-For the 'Printable Version' of the unit, it may also be an idea to enlarge the sheets from A4 to A3 to give the child (especially the younger/less able children) more room to write.

-A blank copy of the worksheet (Teacher Created A1 and A2) has also been attached for the teacher to write in/type in their own ideas/letters/words/images etc.

-A copy of the words from **'Essential List 6' (70 words; 5% of writing)** spelling words, letters, and common blends have also been included in this resource. These have been included in lighter text so the child can trace over them. All the actual spelling words used in this resource include all of the words from **Essential List 6**. Each contract (A and B) has 5 different words from the list.

Please feel free to use this resource in any way that you see fit with the child/person you are using it with. It is about increasing their confidence, spelling skills and literacy skills. How you do it is up to you. I hope that you find it useful.

Section 1 - Me, Me, Me, Me

Children simply fill out all the sections about their personal life. The whole point of this is to get the children familiar in recognising and writing common words/things to do with them so they are familiar with them. Repetition of this section remains the same on all worksheets (except for the 'something else about me', where they can write anything else about themselves, such as hair colour, likes, tv programmes, dislikes etc).

Section 2 - Visual Language/Images

Children write down what the photo/image shows. Then they write 4 different words about anything to do with the image. They then try to write one or more colours and/or shapes that they can see in the image.

Section 3 – Handwriting/Letters/Blends

Children handwrite (or type if doing this on computer) a line based on the lower case, then upper case of the letter shown (just like normal handwriting). Upper (capital) and Lower (small) letters are both focussed on. They then do the same based on the blend shown. Then they try to write down three words based on each letter and blend shown.

Section 4 – Similar Sounds/Endings/Trace the Letters

Children try to write three words that have the shown letters/parts of a word shown. E.g; '_an' could be 'fan, can, pan'. Then they copy the words again in the blue boxes. The blends at the bottom of the page are for the child to trace over. If this is being done as an 'Online' worksheet, then the child could do each one different colours on the computer (as they will be unable to physically write on the sheet).

Section 5 - List 6 (actual Spelling) Words-Word Study-Sentences

Each list word has three boxes. The first has the list word written in black (there are 5 different words from the list). The second box has the same word but done with a lighter colour for the child to trace over. The third box is empty for the child to write/copy the word into that box. Then the child writes each of the list words into full sentences in the below box. They can use more than one word in each sentence as long as it makes sense. Underline the words from the spelling list used in the sentence/s. Remind them that they must also number each sentence, include capitals, full stops, and to use full sentences which describes more than was required in the Lists 1-3 contracts.

Section 6 – Mixed Up Sentences


The child chooses any 3 words from the list words (of 5 words) and makes up their own mixed up sentence. This can just be very basic like the ones that were used with the Lists 1-3 Contracts. They write the sentence mixed up in box one, with the answer in the next box.

Section 7 – Odd One Out

Three of the four words are related and one does not belong. The child says which one is the odd one out and why (there is also a space for the child to also list the colour of the box that the odd word out is in)

<u>Signature :</u> The child writes their name in the space in the bottom right hand corner.

Me. My Literac	y Contract-Teacher Created A1
	School:
E D.O.B :	Year: Age: Gender:
Date:	Principal:
Siblings name/s:	
My Address:	Postcode:
My Phone Number:	My Province:
My Friends:	
Something else about me:	
anguag	What is it of?
EL .	Word 1: Word 2:
	Word 3: Colours/Shapes
<u>\$</u> \$\$	colour sy shapes.
T'E SPUT	
words 🛱	
words	
Copy the words again	
	Trace the Blends
bl, br, cl, cr, dr, fl, fr,	, gl, gr, pl, pr, sc, sk, sl, sm, sn, sp, squ







Essential List 6 Basic Words (70 words; 5% of writing) 1/3 also cool eyes head jump always dark fell hit knew asked decided felt how later black dog find inside life boy eat four its live bus end gave it's lot



cat even getting I'll lunch coming every great I'm make top coming place sister water most ready sleep town while much ride suddenly

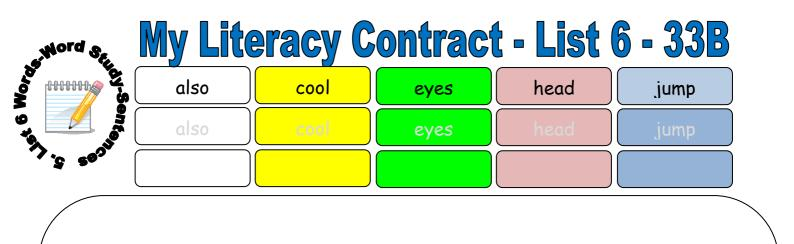


tree why nice right

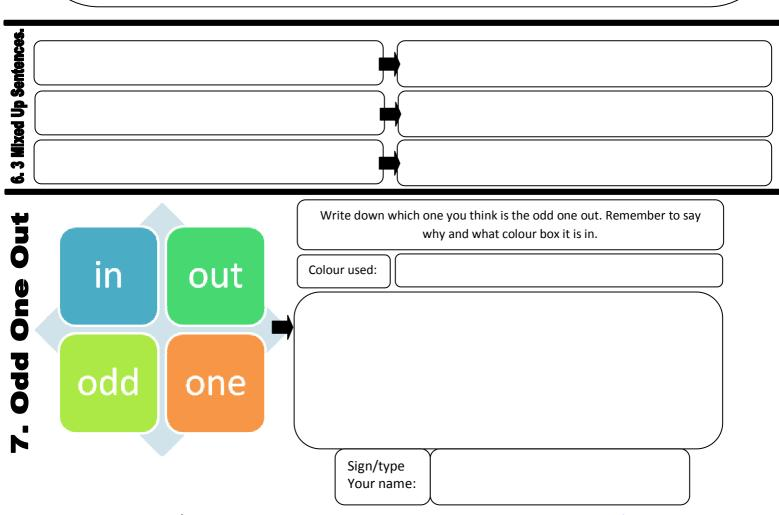
- take turned tell
- window opened run
- until woke outside
 - say ten wanted

yes

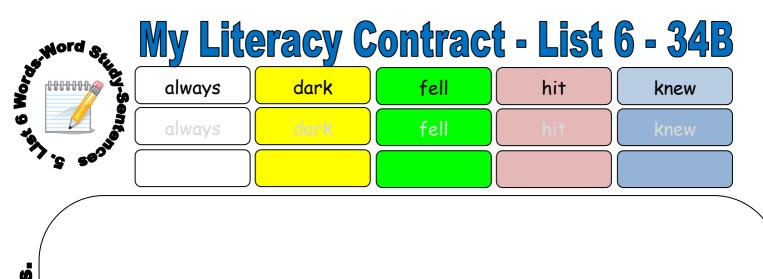
Se Me. My Lit	eracy Contract - List 6 - 33A
	School:
D.O.B:	Year: Age: Gender:
Date:	Principal:
Siblings name/s:	
My Address:	Postcode:
My Phone Number:	My Province:
My Friends:	
Something else about me:	
anguage for	What is it of?
	Word 1: Word 2:
	Word 3: Word 4:
2 500	Colours/Shapes
w words	
tr words	
goung ain	
Copy the	
words again	
(Trace the Blends
bl, br, cl, cr, dr, f	l, fr, gl, gr, pl, pr, sc, sk, sl, sm, sn, sp, squ



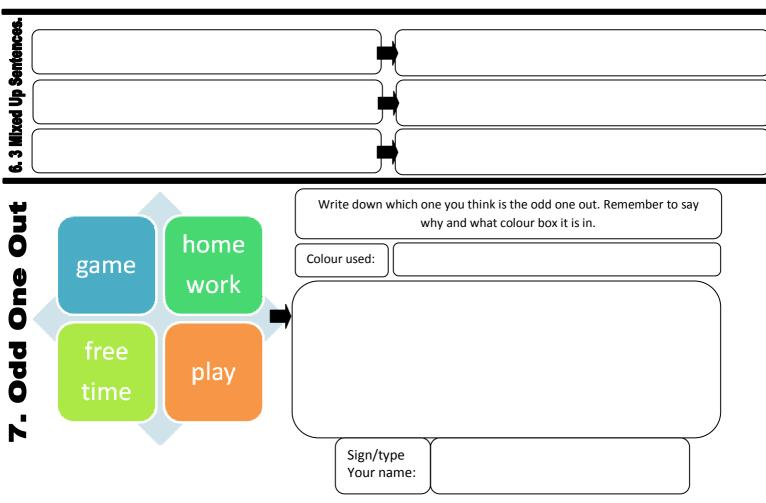




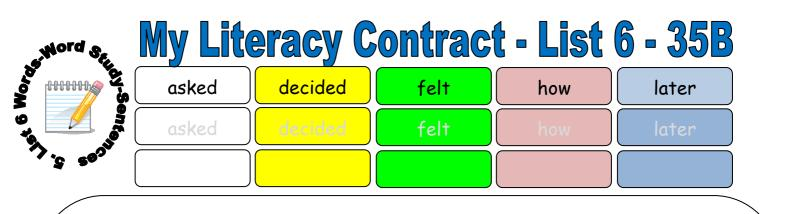
× Me	Ny Lit	<i>leracy</i>	Cont	ract -	List 6	- 34A
	Jame:			School		
	.O.B:) Yea	ar:	Age:	Gender:	
Date:			Prin	cipal:		
Siblings name/s:						
My Address:					Posta	code:
My Phone Number:			M	v Province:		
My Friends:						
Something else abou	ut me:					
anguago		We w	'hat is it of?			
sual .	Kr	C) > v	Vord 1:		Word 2:	}
	12	SI)	Vord 3:		Word 4:	
'S 50'	<i>y</i> •n		Colours/Sha	Des		
	m					
pie spin	r					
N words					ł	
pr words		党			<u> </u>	
goung	unk					
	Copy the					
· · · · · · · · · · · · · · · · · · ·	words again					
		1720	e the B	ends		
bl, br, cl	, cr, dr, f	l, fr, gl, gr	, pl, pr, s	sc, sk, sl,	, sm, sn, s	p, squ



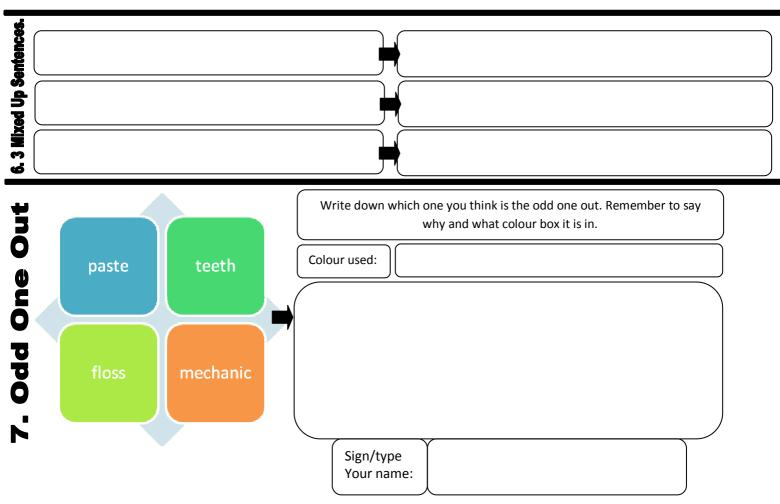




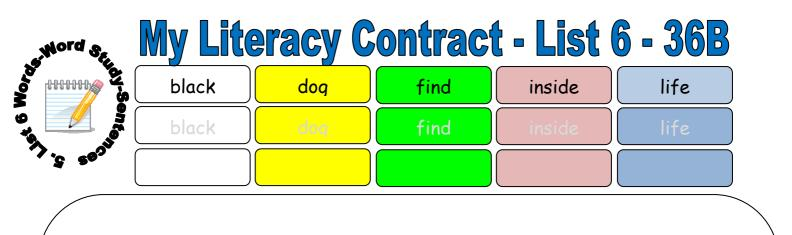
Se Me. My Li	eracy Contract - List 6 - 35A
	School:
E D.O.B :	Year: Age: Gender:
Date:	Principal:
Siblings name/s:	
My Address:	Postcode:
My Phone Number:	My Province:
My Friends:	
Something else about me:	
Anguage Instructions Tructions Solutions	What is it of? Word 1: Word 2: Word 3: Colours/Shapes:
o words	
sc words	
Sources ABCT Sources Copy the words again	
bl, br, cl, cr, dr, f	Trace the Blends I, fr, gl, gr, pl, pr, sc, sk, sl, sm, sn, sp, squ



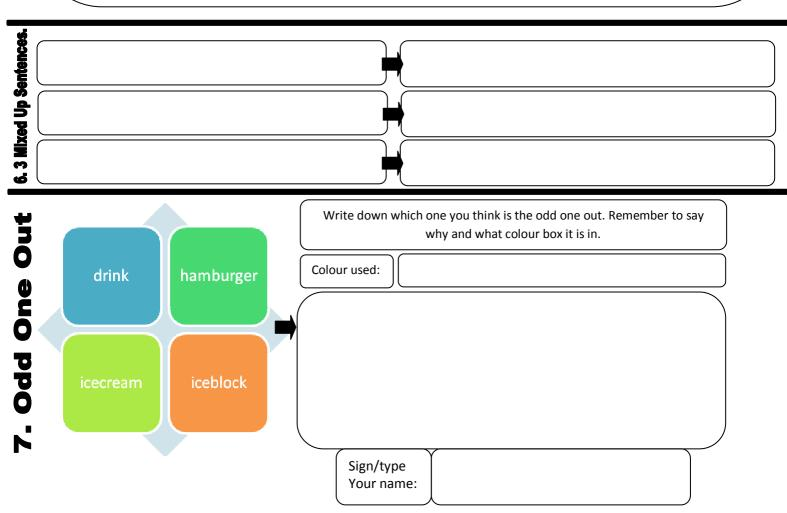




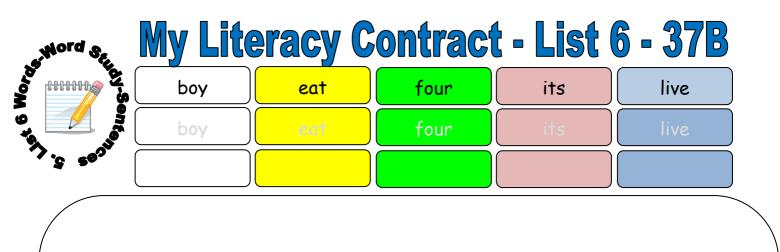
× Me.	y Literacy Contract - List 6 - 36A		
	e: School:		
E JON D.O.B	S: Year: Age: Gender:		
Date:	Principal:		
Siblings name/s:			
My Address:	Postcode:		
My Phone Number:	My Province:		
My Friends:			
Something else about m	ne:		
anguage - Image - Imag	What is it of? Word 1: Word 3: Word 4: Colours/Shapes:		
r words			
pl words			
	.eep		
-	Trace the Blends		
bl, br, cl, c	r, dr, fl, fr, gl, gr, pl, pr, sc, sk, sl, sm, sn, sp, squ		



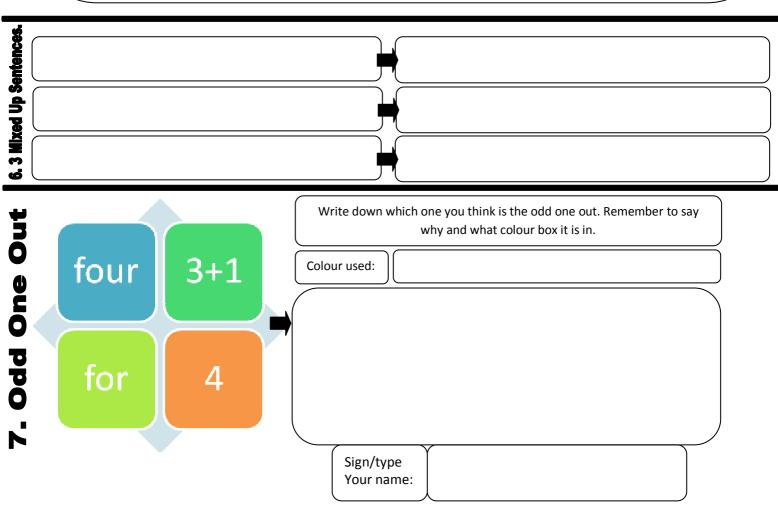




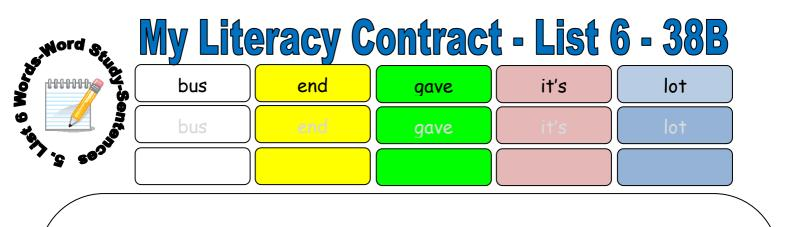
S ^{e Me} . My Lite	eracy Contract - List 6 - 37A
Name:	School:
	Year: Age: Gender:
Date:	Principal:
Siblings name/s:	
My Address:	Postcode:
My Phone Number:	My Province:
My Friends:	
Something else about me:	
anguag	What is it of?
	Word 1: Word 2:
En star	Word 3: Word 4:
7.2 500	Colours/Shapes
t words	
gr words	
sound eet	
Copy the words again	
	Trace the Blends
bl, br, cl, cr, dr, fl,	fr, gl, gr, pl, pr, sc, sk, sl, sm, sn, sp, squ



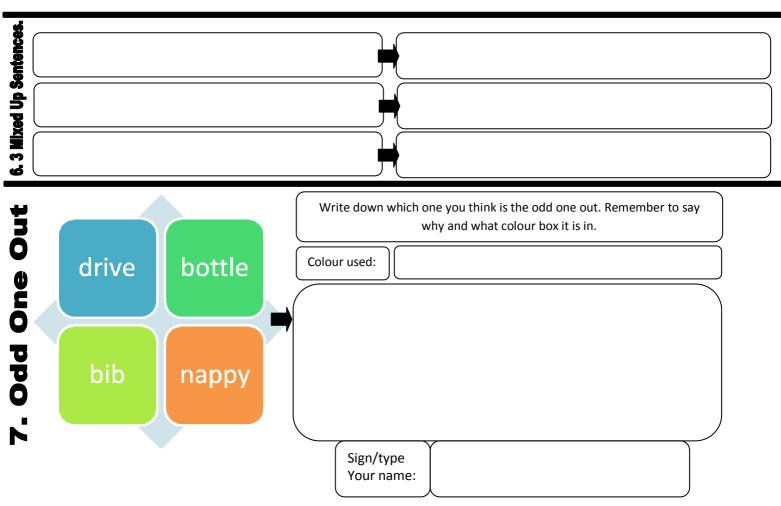




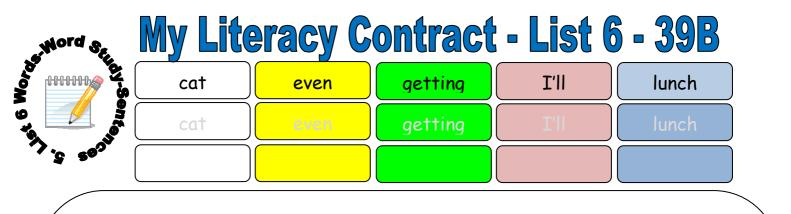
Se Me. My	Literacy Contract - List 6 - 38A
Nome:	School:
	Year: Age: Gender:
Date:	Principal:
Siblings name/s:	
My Address:	Postcode:
My Phone Number:	My Province:
My Friends:	
Something else about me:	
anguag	What is it of?
eual III -	Word 1: Word 2:
	Word 3: Word 4:
2 50	Colours/Shapes
u words	
gl words	
gounae	en l
Copy S S S D Words	
	Trace the Blends
bl, br, cl, cr,	dr, fl, fr, gl, gr, pl, pr, sc, sk, sl, sm, sn, sp, squ



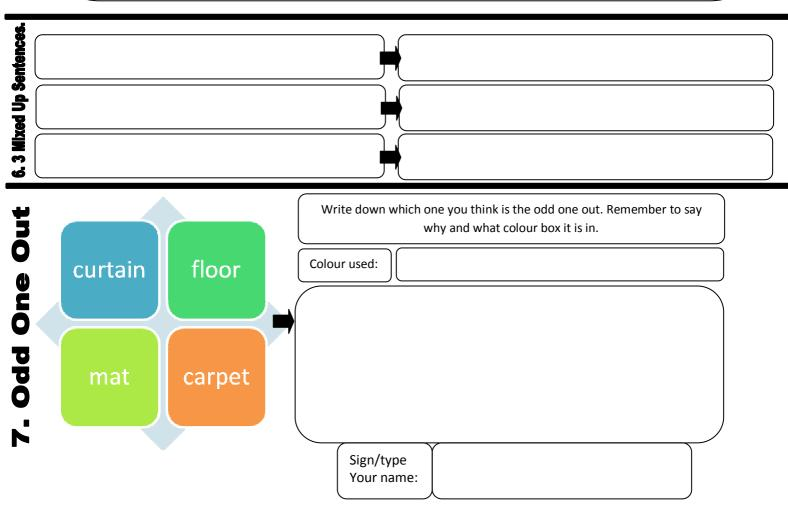




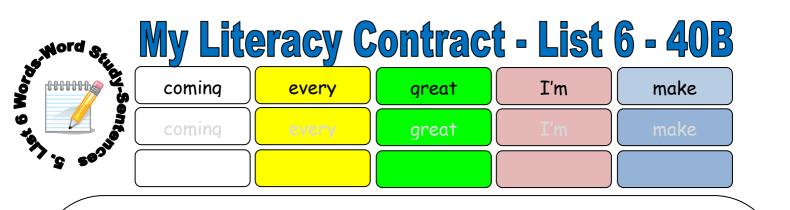
S ^e . My	Literacy Contract - List 6 - 39A	
Nome:	School:	
	Year: Age: Gender:	
Date:	Principal:	
Siblings name/s:		
My Address:	Postcode:	
My Phone Number:	My Province:	
My Friends:		
Something else about me:		
anguag	What is it of?	
ul - a	Word 1: Word 2:	
	Word 3: Word 4:	
2 500	Colours/Shapes	
w words	Here and the second sec	
fr words		
gounges	t	
Copy th		
words age		
	Trace the Blends	
bl, br, cl, cr, d	r, fl, fr, gl, gr, pl, pr, sc, sk, sl, sm, sn, sp, squ	



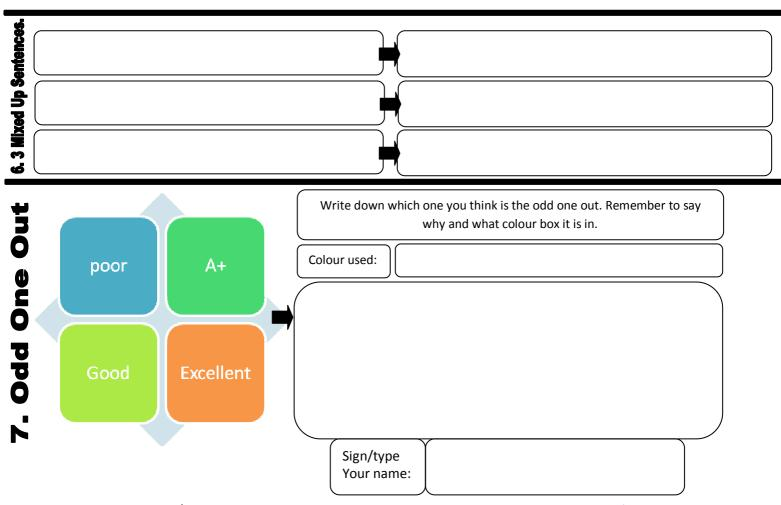




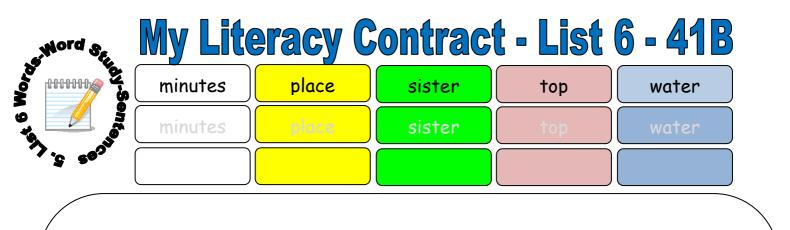
Se Me. My Lite	racy Contract - List 6 - 40A
Name:	School:
	Year: Age: Gender:
Date:	Principal:
Siblings name/s:	
My Address:	Postcode:
My Phone Number:	My Province:
My Friends:	
Something else about me:	
anguag	What is it of?
	Word 1: Word 2:
	Word 3:
2 50	Colours/Shapes
y words	
fl words	
goungide	
Copy the	
words again	
	Trace the Blends
bl, br, cl, cr, dr, fl,	fr, gl, gr, pl, pr, sc, sk, sl, sm, sn, sp, squ



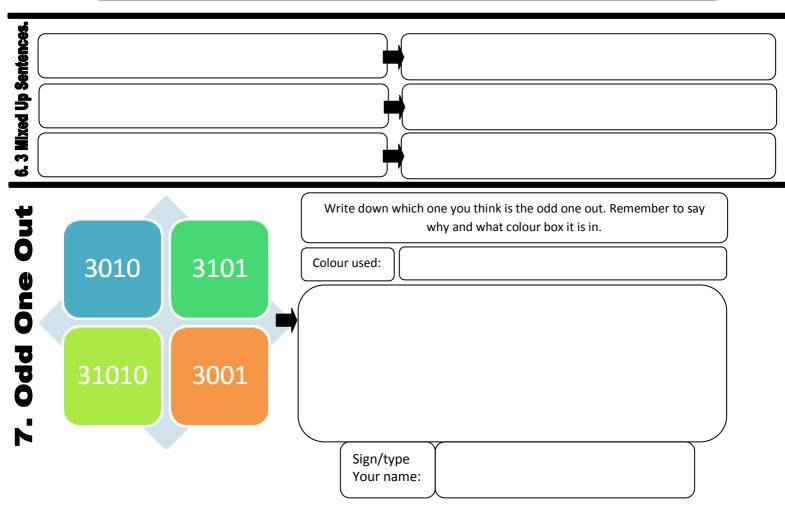




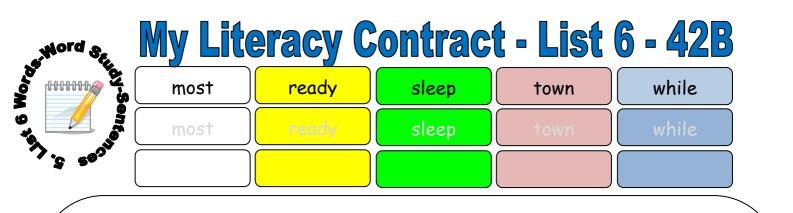
× Me. My Lit	eracy Contract - List 6 - 41A
Name:	School:
	Year: Age: Gender:
Date:	Principal:
Siblings name/s:	
My Address:	Postcode:
My Phone Number:	My Province:
My Friends:	
Something else about me:	
anguago	What is it of?
	Word 1: Word 2:
	Word 3: Word 4:
.5 5 ⁰	Colours/Shapes
b words	
dr words	
goung ile	
Copy the	
words again	
	Trace the Blends
bl, br, cl, cr, dr, fl	, fr, gl, gr, pl, pr, sc, sk, sl, sm, sn, sp, squ



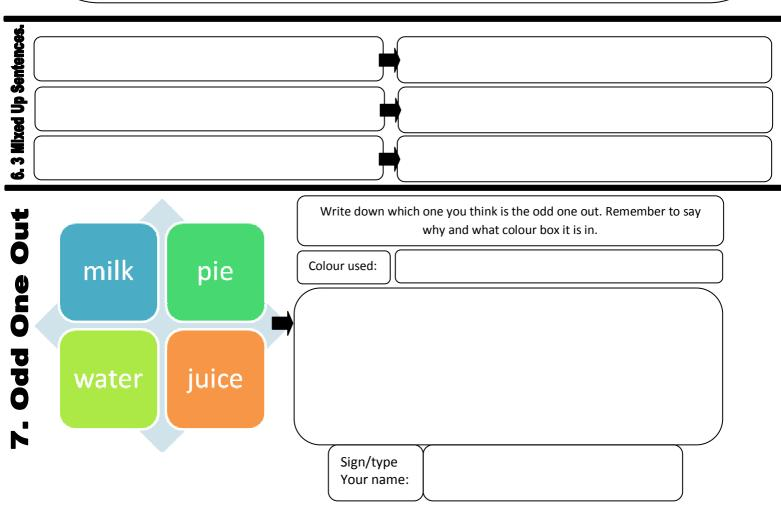




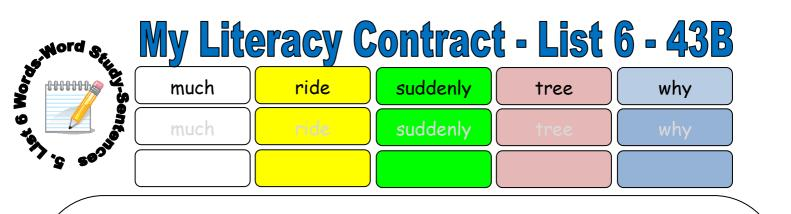
Se Me	My Literacy Contract - List 6 - 42A
	Name: School:
	D.O.B: Year: Age: Gender:
Date:	Principal:
Siblings name/s:	
My Address:	Postcode:
My Phone Numbe	er: My Province:
My Friends:	
Something else a	bout me:
anguage Instruction	What is it of? Word 1: Word 2: Word 3: Colours/Shapes
e spine	c d c cr
d words	
cr words	
gounda A B C M	ine
E S S S	Copy the words again
	Trace the Blends
bl, br,	cl, cr, dr, fl, fr, gl, gr, pl, pr, sc, sk, sl, sm, sn, sp, squ
C. Ste	venson / Kiwi Resources <u>www.kiwiresources.weebly.com</u> <u>kiwiresources@vodafone.net.nz</u>



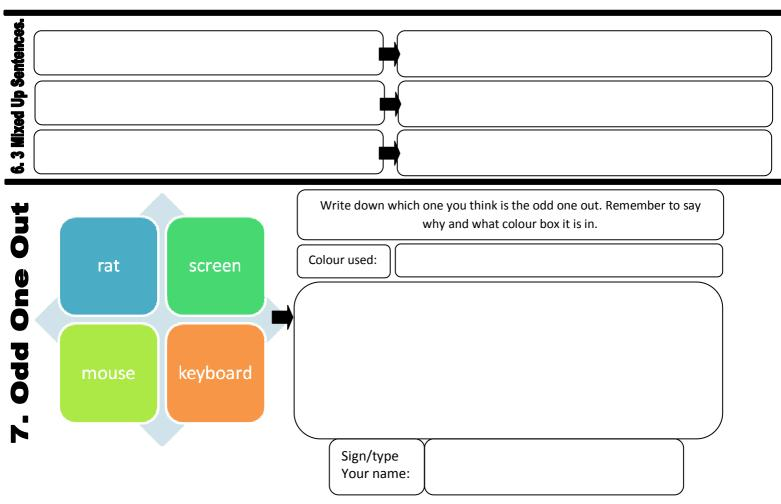




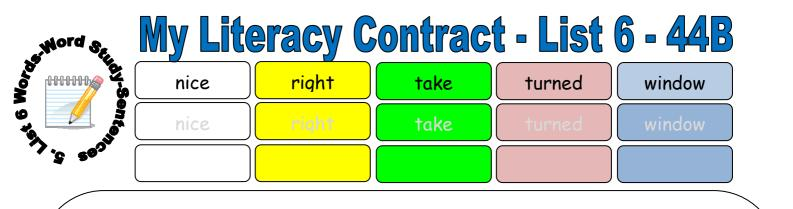
Se Me. My Lit	teracy Contract - List 6 - 43A
	School:
	Year: Age: Gender:
Date:	Principal:
Siblings name/s:	
My Address:	Postcode:
My Phone Number:	My Province:
My Friends:	
Something else about me:	
anguage (What is it of?
	Word 1: Word 2:
	Word 3: Word 4:
2 50 (4)	Colours/Shapes
f words	
cl words	
goungeink	
Copy the	
words again	
	Trace the Blends
bl, br, cl, cr, dr, f	fl, fr, gl, gr, pl, pr, sc, sk, sl, sm, sn, sp, squ



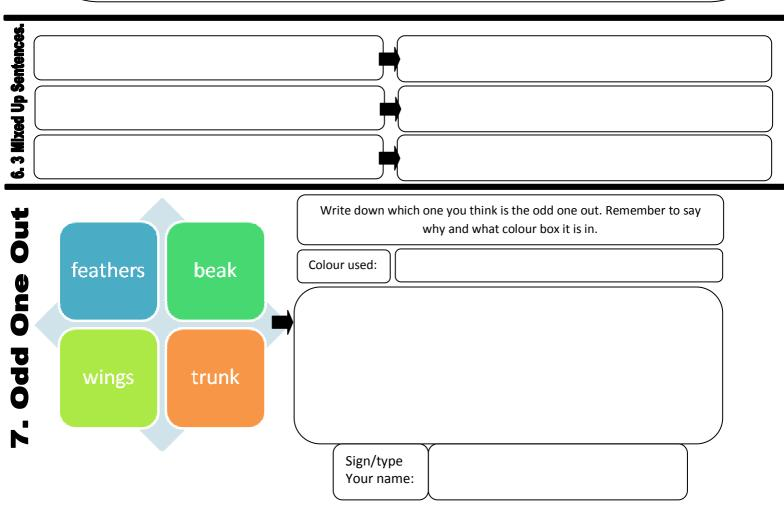




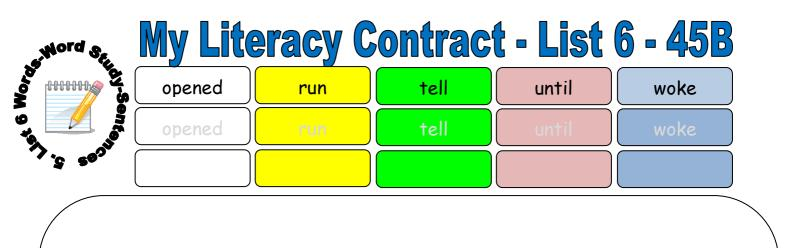
Se Me. My L	iteracy Contract - List 6 - 44A		
	School:		
	Year: Age: Gender:		
Date:	Principal:		
Siblings name/s:			
My Address:	Postcode:		
My Phone Number:	My Province:		
My Friends:			
Something else about me:			
anguage	What is it of?		
	Word 1: Word 2:		
* ? \$ \$ ⁰	Colours/Shapes		
AND REAL PROPERTY OF THE PROPE			
h			
g words			
br words			
soundoil			
Copy the			
words agai			
	Trace the Blends		
bl, br, cl, cr, d	, fl, fr, gl, gr, pl, pr, sc, sk, sl, sm, sn, sp, squ		



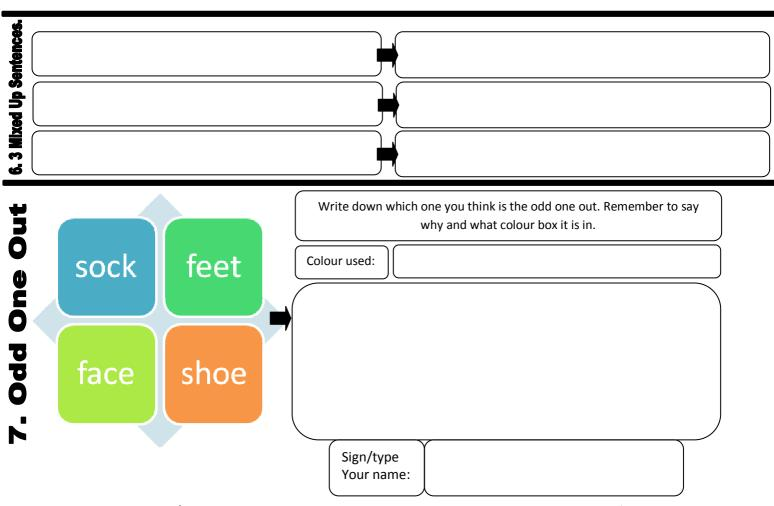




Se Me	Iy Literacy Contract - List 6 - 45A
	ame: School:
2 1 3W D.0	O.B: Year: Age: Gender:
Date:	Principal:
Siblings name/s	
My Address:	Postcode:
My Phone Number:	My Province:
My Friends:	
Something else abou	t me:
anguago	What is it of?
Bual	Word 1: Word 2:
	Word 3: Colours/Shapes
· · · · · · · · · · · · · · · · · · ·	colour sy Shapes
NING/Lorra i	
F. Spur bl	
i words	
bl words	
	op
ILS	Copy the words again
	Trace the Blends
bl. br. cl.	r, dr, fl, fr, gl, gr, pl, pr, sc, sk, sl, sm, sn, sp, squ







× Me. My Lit	eracy Contract - List 6 - 46A
Name:	School:
1 an D.O.B:	Year: Age: Gender:
Date:	Principal:
Siblings name/s:	
My Address:	Postcode:
My Phone Number:	My Province:
My Friends:	
Something else about me:	
anguag	What is it of?
eual - and	Word 1: Word 2:
	Word 3: Word 4:
2 50	Colours/Shapes
is spue str	
L words	
str words	
soundug	
Copy the	
words again	
	Trace the Blends
bl, br, cl, cr, dr,	fl, fr, gl, gr, pl, pr, sc, sk, sl, sm, sn, sp, squ

