

Question Time (using the text).

- 1. What was the weka trying to do?
- 2. How did Nana Dot make Dad laugh?
- 3. Where was the fat pigeon sitting?
- 4. Why did they have to go on a ferry?
- 5. Who saw the kiwi running around?
- 6. When is the best time to go and put the nets out?
- 7. There are 4 pictures on this contract which are shown in the story (they are shown by the black letters). Draw a picture of all 4 images, write what they are, and say what page/s they are shown on in the book.



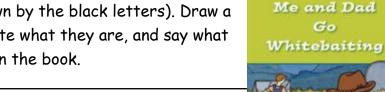
Question Time (using the pictures).


1. How many trucks are on the ferry?

- 2. Describe the pigeon.
- 3. How many whitebait were in the bucket?
- 4. What colour was the top of the freezer?
- 5. What page is the outside white chair on?
- 6. How many suitcases did they pack?

I'm the Illustrator (my time to draw).

Choose anything to do with the story and draw your own illustration/picture/sketch of it. Remember to name it.





Find the words Forward/ Across

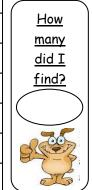
island

Wellington dolphins

berries

river

p	ï	g	e	o	n	α	Ь	С	d
۵	v	r	r	i	e	s	e	У	r
Ŋ	3		+	С	a	s	e	r	i
i	s	ı	a	n	d	f	9	r	а
t	h	i	j	k	1	m	n	e	h
e	0	þ	q	r	s	t	u	f	С
n	٧	w	r	i	٧	e	r	×	у
d	0	ı	p	h	i	n	s	z	a
W	e	ı	ı	i	n	g	t	o	n



Find the picture words too:











Mixed Up Sentence.

Using the words below, put them in order so the sentence makes sense.

river., whitebait, fish, You, in, a

My Mini Fact File: Using the information from the story, write your own mini fact file/presentation about 'whitebait fishing'. You can include other information that you already know about this as well. You can do this a number of different ways (ask your teacher if you are unsure). You may even want to do it like a mini booklet,

where you cut the mini booklet out in the shape of something related to the theme (such as in the shape of a whitebait net). The book may even have more pictures/illustrations than sentences if you really like doing pictures..

