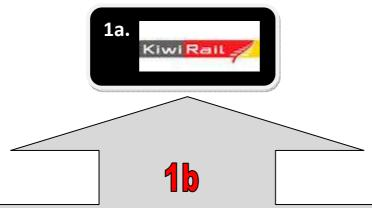
What Are They? GUIDESHEET

A Static Image Worksheet



What does the image represent/stand for?

Based on the image shown in the box above (a), children write down what the symbol/image refers to. The images used are fairly well known images in New Zealand although I have kept away from the very well known images such as the fast food restaurants etc to get the children to think a bit more than the obvious (although a few less well known ones have also been used for extension).

These sheets can either be used as a written (either on the sheet or in their books which is why I have included numbers/letters for each image), oral, individual, group, homework, quick-fire, or class exercise (or a combination of all). Whatever best suits your situation and the needs and abilities of the children.

There are 48 images, with the final page being blank so the children could also do their own known images.



What Job/Career classification/category/s would this come under

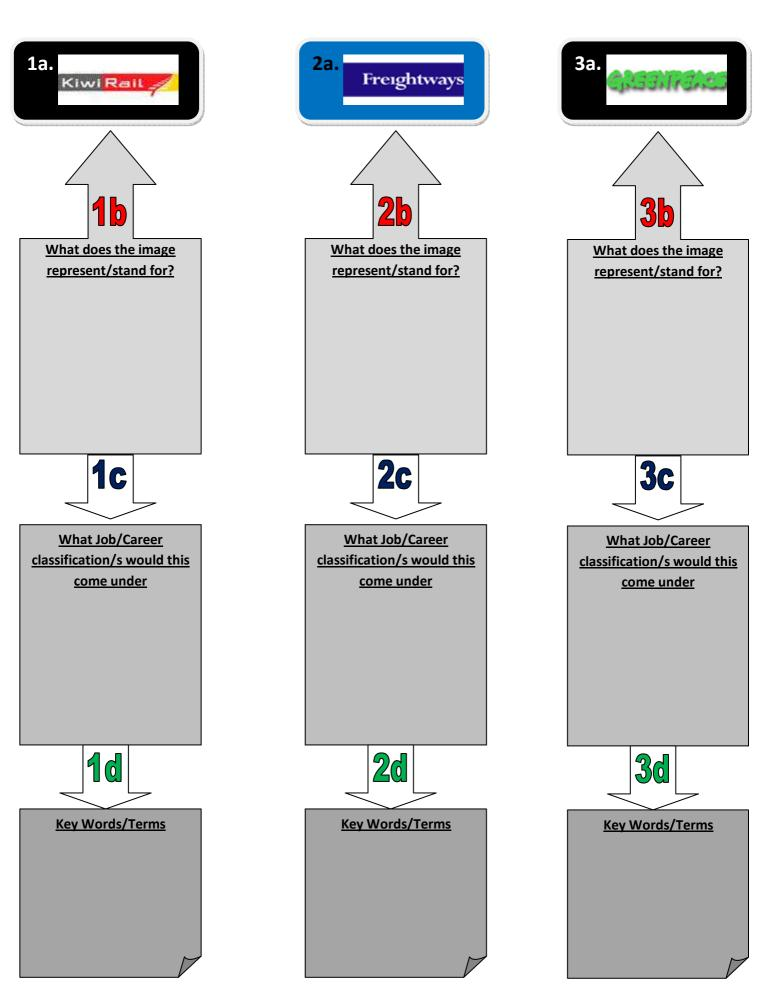
Depending on the abilities of the children, they could list what category each image would fall into. The images may fall into more than just one listed category, or they may fit into a category not listed in the example categories (listed below).


Accounting, Agriculture, Fishing, Forestry, Banking, Finance, Insurance, Construction, Architecture, Customer Service, Education, Engineering, Government, Council, Healthcare, Hospitality, Tourism, Human Resources, Recruitment, IT, Legal, Manufacturing, Marketing, Media, Communications, Office, Administration, Retail, Sales, Science, Technology, Trades, Services, Transport, Logistics

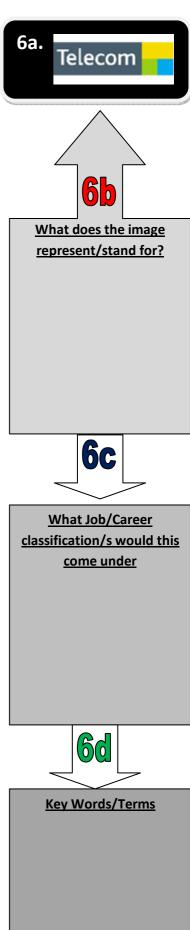


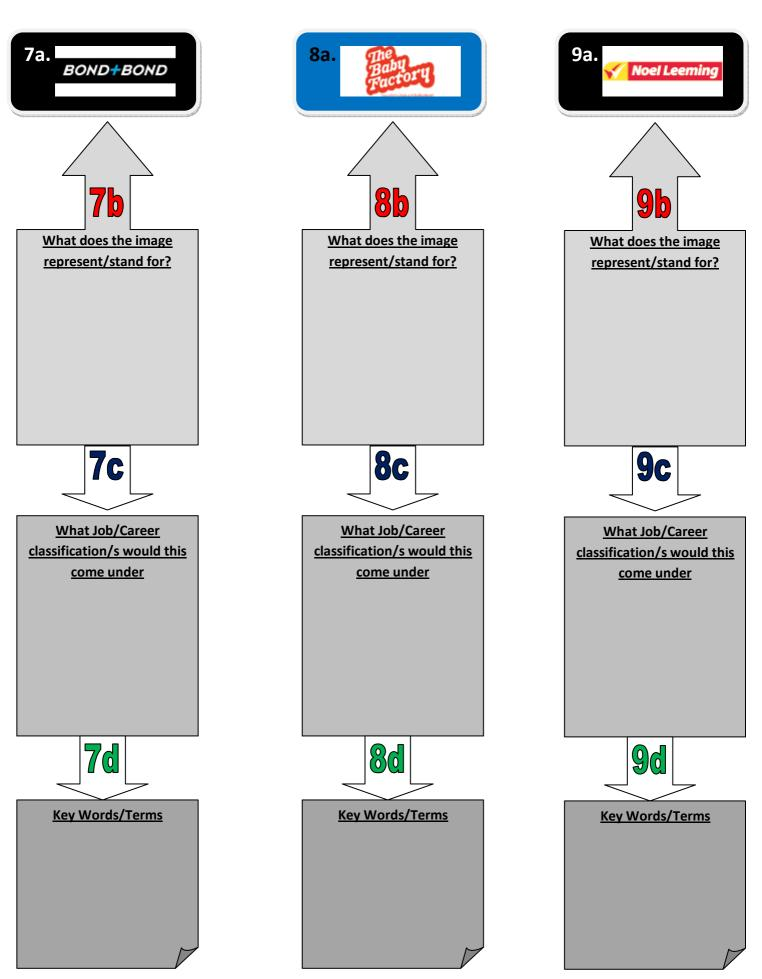
Key Words/Terms


Children could write so many number of words which either describe the image/what it means and/or descriptive words that come to mind when they see each image. For a more artistic stance, you could also get them to do static images related to the original image which are different to the original image.













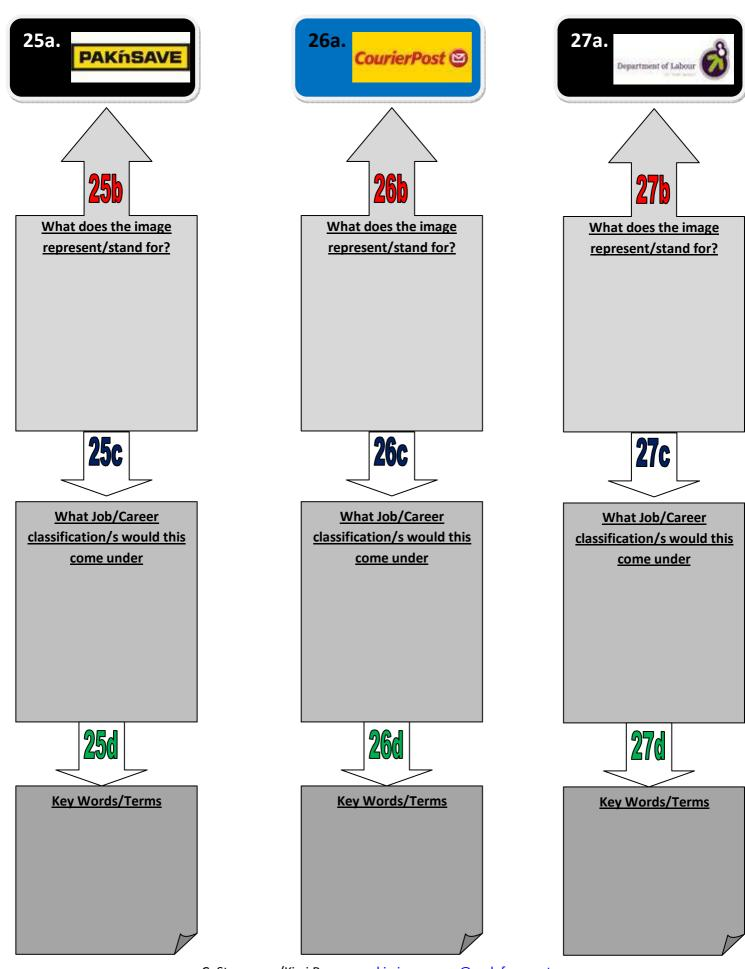











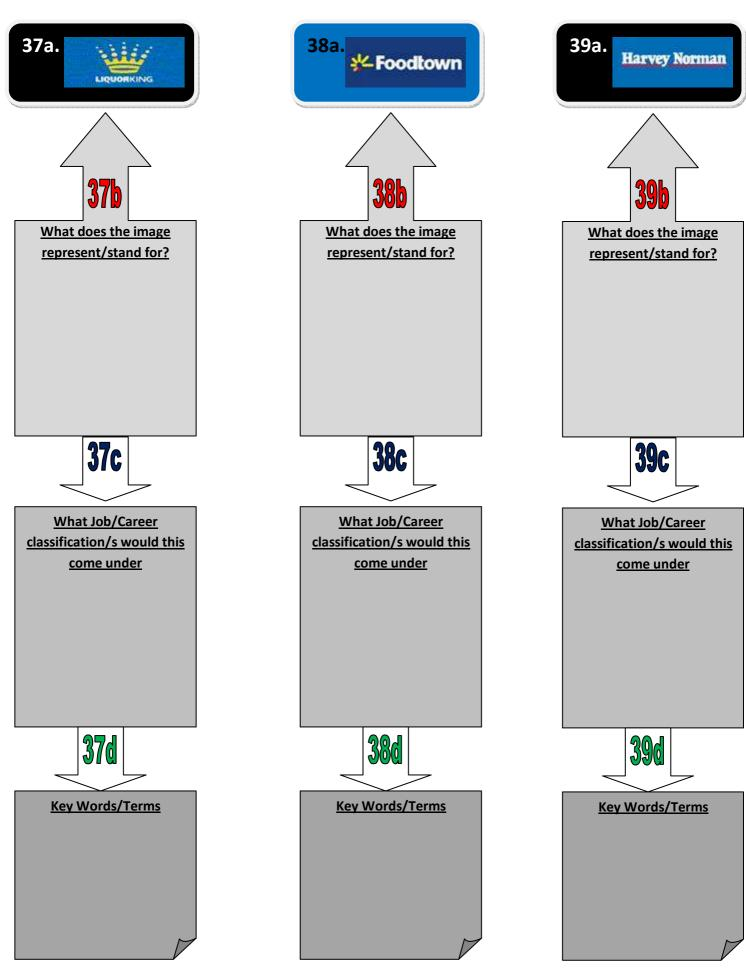





















A Static Image Worksheet. What does the image What does the image What does the image represent/stand for? represent/stand for? represent/stand for? What Job/Career What Job/Career What Job/Career classification/s would this classification/s would this classification/s would this come under come under come under **Key Words/Terms Key Words/Terms Key Words/Terms**