For each picture do the following exercise/s as listed below (your teacher will tell you which ones to do). You may also like to draw/make/find your own pictures and do your own ones. You may even think of some extra activities to do with the images.

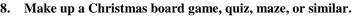
- Give each image a title. Try and write/draw the title using a Christmas theme.
- Write a story (fact or fiction) using one, some, or all of the images shown.



hristmas

- 3. Write as many words as you can that are related to each image.
- Draw your own picture either about each image or related to each image.
- Cut out and write speech or thought bubbles for the image.
- To join up all/a number of the images to make a fact or 6. fictional story/cartoon or similar.

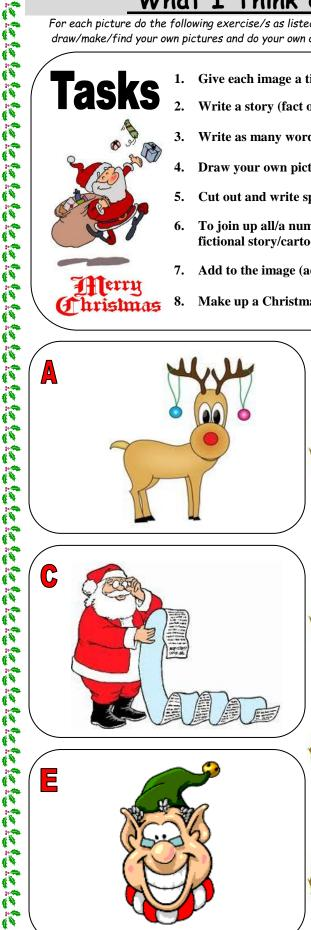


















すすすすすすすすすすすすすすすすすすすすすすすすする

ごうごうごうごうごうごうごうごうごうごうごうごうごうごうこうこうごうごう

For each picture do the following exercise/s as listed below (your teacher will tell you which ones to do). You may also like to draw/make/find your own pictures and do your own ones. You may even think of some extra activities to do with the images.

- Give each image a title. Try and write/draw the title using a Christmas theme.
- Write a story (fact or fiction) using one, some, or all of the images shown
- 3. Write as many words as you can that are related to each image.
- 4. Draw your own picture either about each image or related to each image.
- 5. Cut out and write speech or thought bubbles for the image.
- 6. To join up all/a number of the images to make a fact or fictional story/cartoon or similar.
- 7. Add to the image (add images in the background etc).
 - Make up a Christmas board game, quiz, maze, or similar.



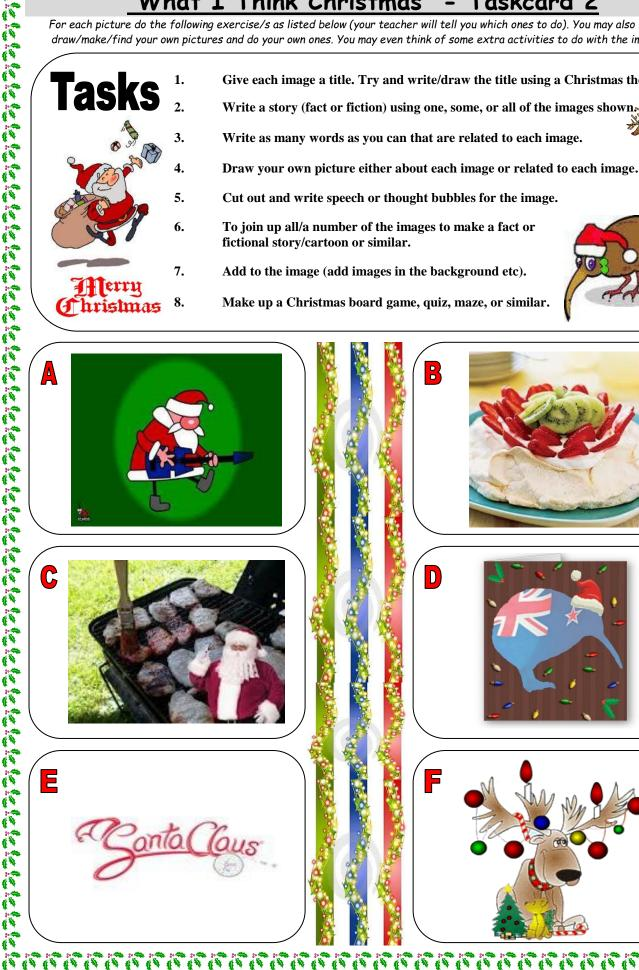


8.

hristmas







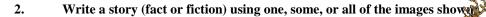


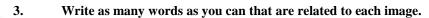


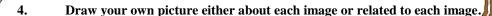


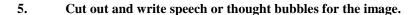
For each picture do the following exercise/s as listed below (your teacher will tell you which ones to do). You may also like to draw/make/find your own pictures and do your own ones. You may even think of some extra activities to do with the images.



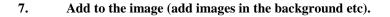








6. To join up all/a number of the images to make a fact or fictional story/cartoon or similar.



Make up a Christmas board game, quiz, maze, or similar. 8.



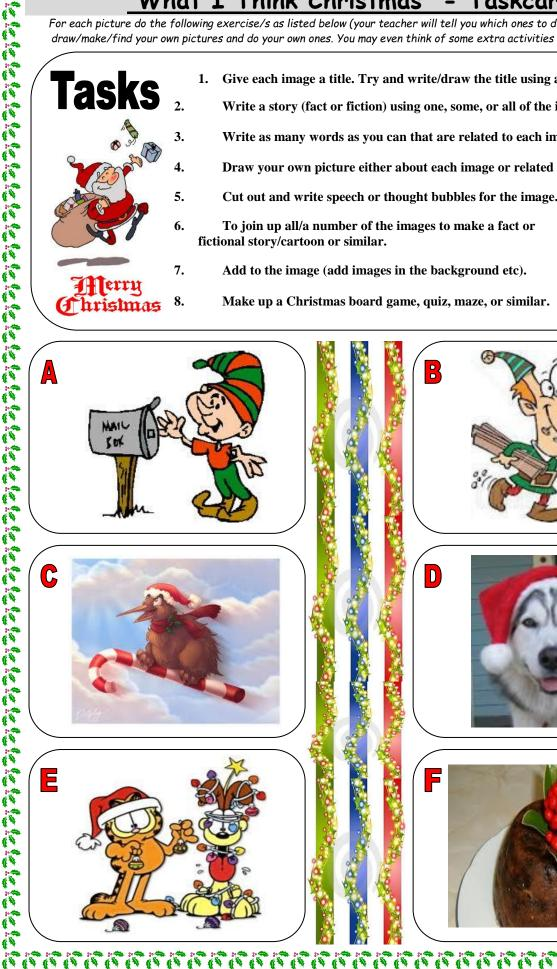


aristmas









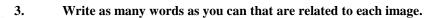


For each picture do the following exercise/s as listed below (your teacher will tell you which ones to do). You may also like to draw/make/find your own pictures and do your own ones. You may even think of some extra activities to do with the images.

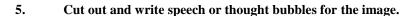
aristmas



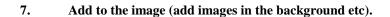








6. To join up all/a number of the images to make a fact or fictional story/cartoon or similar.




Make up a Christmas board game, quiz, maze, or similar. 8.















カラフランションションションションションション

For each picture do the following exercise/s as listed below (your teacher will tell you which ones to do). You may also like to draw/make/find your own pictures and do your own ones. You may even think of some extra activities to do with the images.

hristmas

- 1. Give each image a title. Try and write/draw the title using a Christmas theme.
- Write a story (fact or fiction) using one, some, or all of the images shown.
- 3. Write as many words as you can that are related to each image.
- 4. Draw your own picture either about each image or related to each image.
- 5. Cut out and write speech or thought bubbles for the image.
- 6. To join up all/a number of the images to make a fact or fictional story/cartoon or similar.
- 7. Add to the image (add images in the background etc).

8. Make up a Christmas board game, quiz, maze, or similar.



















For each picture do the following exercise/s as listed below (your teacher will tell you which ones to do). You may also like to draw/make/find your own pictures and do your own ones. You may even think of some extra activities to do with the images.

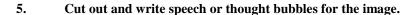
aristmas



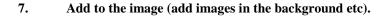








6. To join up all/a number of the images to make a fact or fictional story/cartoon or similar.



Make up a Christmas board game, quiz, maze, or similar. 8.















For each picture do the following exercise/s as listed below (your teacher will tell you which ones to do). You may also like to draw/make/find your own pictures and do your own ones. You may even think of some extra activities to do with the images.

hristmas

- 1. Give each image a title. Try and write/draw the title using a Christmas theme.
- Write a story (fact or fiction) using one, some, or all of the images shown.
- 3. Write as many words as you can that are related to each image.
- 4. Draw your own picture either about each image or related to each image.
- 5. Cut out and write speech or thought bubbles for the image.
- 6. To join up all/a number of the images to make a fact or fictional story/cartoon or similar.
- 7. Add to the image (add images in the background etc).
- 8. Make up a Christmas board game, quiz, maze, or similar.

nanananan mananan











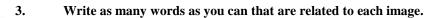




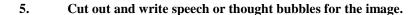
For each picture do the following exercise/s as listed below (your teacher will tell you which ones to do). You may also like to draw/make/find your own pictures and do your own ones. You may even think of some extra activities to do with the images.



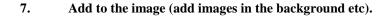









6. To join up all/a number of the images to make a fact or fictional story/cartoon or similar.



Make up a Christmas board game, quiz, maze, or similar.





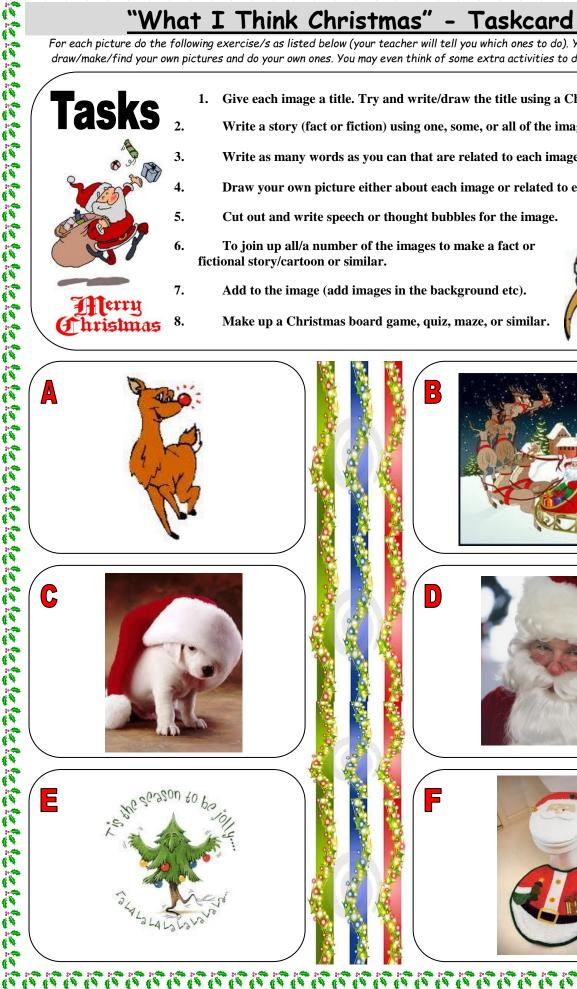
8.

hristmas












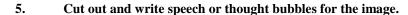
For each picture do the following exercise/s as listed below (your teacher will tell you which ones to do). You may also like to draw/make/find your own pictures and do your own ones. You may even think of some extra activities to do with the images.



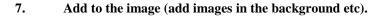




4. Draw your own picture either about each image or related to each image.



6. To join up all/a number of the images to make a fact or fictional story/cartoon or similar.

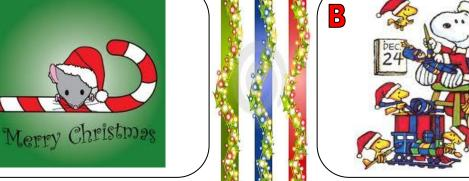



Make up a Christmas board game, quiz, maze, or similar. 8.





hristmas












For each picture do the following exercise/s as listed below (your teacher will tell you which ones to do). You may also like to draw/make/find your own pictures and do your own ones. You may even think of some extra activities to do with the images.

- 1. Give each image a title. Try and write/draw the title using a Christmas theme.
- Write a story (fact or fiction) using one, some, or all of the images shown.
- 3. Write as many words as you can that are related to each image.
- 4. Draw your own picture either about each image or related to each image.
- 5. Cut out and write speech or thought bubbles for the image.
- 6. To join up all/a number of the images to make a fact or fictional story/cartoon or similar.
- 7. Add to the image (add images in the background etc).
- Make up a Christmas board game, quiz, maze, or similar. 8.





aristmas












For each picture do the following exercise/s as listed below (your teacher will tell you which ones to do). You may also like to draw/make/find your own pictures and do your own ones. You may even think of some extra activities to do with the images.


aristmas


- 1. Give each image a title. Try and write/draw the title using a Christmas theme.
- 2. Write a story (fact or fiction) using one, some, or all of the images shown.
- 3. Write as many words as you can that are related to each image.
- 4. Draw your own picture either about each image or related to each image.
- 5. Cut out and write speech or thought bubbles for the image.
- 6. To join up all/a number of the images to make a fact or fictional story/cartoon or similar.
- 7. Add to the image (add images in the background etc).
- 8. Make up a Christmas board game, quiz, maze, or similar.















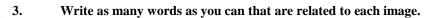


For each picture do the following exercise/s as listed below (your teacher will tell you which ones to do). You may also like to draw/make/find your own pictures and do your own ones. You may even think of some extra activities to do with the images.


hristmas



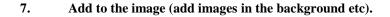








6. To join up all/a number of the images to make a fact or fictional story/cartoon or similar.





Make up a Christmas board game, quiz, maze, or similar. 8.









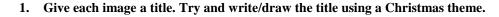






For each picture do the following exercise/s as listed below (your teacher will tell you which ones to do). You may also like to draw/make/find your own pictures and do your own ones. You may even think of some extra activities to do with the images.

hristmas



- Write a story (fact or fiction) using one, some, or all of the images shown.
- 3. Write as many words as you can that are related to each image.
- 4. Draw your own picture either about each image or related to each image.
- 5. Cut out and write speech or thought bubbles for the image.
- 6. To join up all/a number of the images to make a fact or fictional story/cartoon or similar.
- 7. Add to the image (add images in the background etc).
- 8. Make up a Christmas board game, quiz, maze, or similar.

コンコンコンコンコンコンコンコンコンコンコンコンコンコンコン














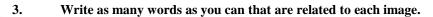


For each picture do the following exercise/s as listed below (your teacher will tell you which ones to do). You may also like to draw/make/find your own pictures and do your own ones. You may even think of some extra activities to do with the images.

aristmas



Write a story (fact or fiction) using one, some, or all of the images shown.





- 4. Draw your own picture either about each image or related to each image.
- 5. Cut out and write speech or thought bubbles for the image.
- 6. To join up all/a number of the images to make a fact or fictional story/cartoon or similar.
- 7. Add to the image (add images in the background etc).
- 8. Make up a Christmas board game, quiz, maze, or similar.



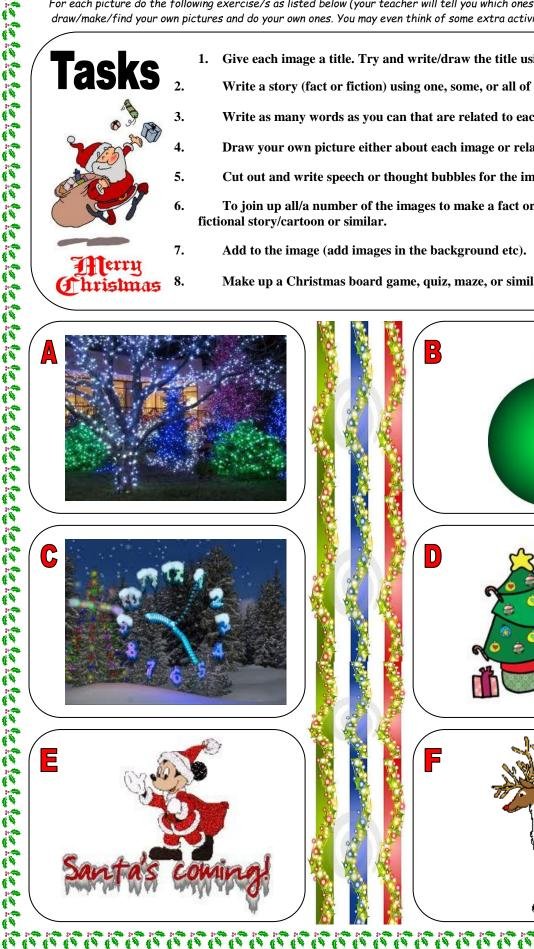

















For each picture do the following exercise/s as listed below (your teacher will tell you which ones to do). You may also like to draw/make/find your own pictures and do your own ones. You may even think of some extra activities to do with the images.

hristmas

- 1. Give each image a title. Try and write/draw the title using a Christmas theme.
- Write a story (fact or fiction) using one, some, or all of the images shown.
- 3. Write as many words as you can that are related to each image.
- 4. Draw your own picture either about each image or related to each image.
- 5. Cut out and write speech or thought bubbles for the image.
- 6. To join up all/a number of the images to make a fact or fictional story/cartoon or similar.
- 7. Add to the image (add images in the background etc).
- Make up a Christmas board game, quiz, maze, or similar. 8.













