## ho Am I? Task Card A 🥹







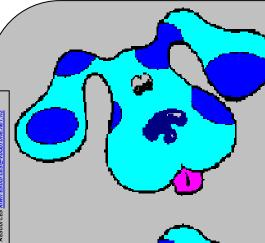
### Write and Do:

This may be done either in written form or orally or both, depending on the age and ability of the child.

- 1. What is my name?
- 2. What do I do?
- 3. What programme/movie am I on?
- 4. Draw a picture of me.
- 5. Draw/write 4 other things about me.
- 6. Extra: Make up a mini biography about me. Include illustrations/sketches of either me or things related to me. This could also be done as a pictorial biography for younger children.

# 🦥 Who Am I? Task Card B 🥹







### Write and Do:

- 1. What is my name?
- 2. What do I do?
- 3. What programme am I on?
- 4. Draw a picture of me.
- 5. Draw/write 4 other things about me.
- 6. Extra: Make up a mini biography about me. Include illustrations/sketches of either me or things related to me. This could also be done as a pictorial biography for younger children.

# Who Am I? Task Card C 🥸





### Write and Do:

This may be done either in written form or orally or both, depending on the age and ability of the child.

- 1. What is one of my names?
- 2. What do we do?
- 3. What programme are we on?
- 4. Draw a picture of some of us.
- 5. Draw/write 4 other things about us.
- 6. Extra: Make up a mini biography about us. Include illustrations/sketches of either one of us or things related to us. This could also be done as a pictorial biography for younger children.

## 🧨 Who Am I? Task Card D 🥹







#### Write and Do:

- 1. What is our group name?
- 2. What do we do?
- 3. What programme/s are we on?
- 4. Draw a picture of one of us.
- 5. Draw/write 4 other things about us.
- 6. Extra: Make up a mini biography about us. Include illustrations/sketches of either one of us or things related to us. This could also be done as a pictorial biography for younger children.

## 🤴 Who Am I? Task Card E 🤡






### Write and Do:

This may be done either in written form or orally or both, depending on the age and ability of the child.

- 1. What is my name?
- 2. What do I do?
- 3. What programme am I on?
- 4. Draw a picture of me.
- 5. Draw/write 4 other things about me.
- 6. Extra: Make up a mini biography about me. Include illustrations/sketches of either me or things related to me. This could also be done as a pictorial biography for younger children.

# **\*\*Who Am I? Task Card F**




#### Write and Do:

- 1. What is my name?
- 2. What do I do?
- 3. What programme/movie am I on?
- 4. Draw a picture of me.
- 5. Draw/write 4 other things about me.
- 6. Extra: Make up a mini biography about me. Include illustrations/sketches of either me or things related to me. This could also be done as a pictorial biography for younger children.

## Who Am I? Task Card G 🥹





### Write and Do:

This may be done either in written form or orally or both, depending on the age and ability of the child.

- 1. What are our names?
- 2. What do we do?
- 3. What programme/movie are we on?
- 4. Draw a picture of one of us.
- 5. Draw/write 4 other things about us.
- 6. Extra: Make up a mini biography about us. Include illustrations/sketches of either one of us or things related to us. This could also be done as a pictorial biography for younger children.

# 🦥 Who Am I? Task Card H 🥹







### Write and Do:

- 1. What are our names?
- 2. What do we do?
- 3. What programme/movie are we on?
- 4. Draw a picture of at least 2 of us.
- 5. Draw/write 4 other things about us.
- 6. Extra: Make up a mini biography about us. Include illustrations/sketches of either one of us or things related to us. This could also be done as a pictorial biography for younger children.



## Who Am I? Task Card









### Write and Do:

This may be done either in written form or orally or both, depending on the age and ability of the child.

- 1. What are our names?
- 2. What do we do?
- 3. What programme are we on?
- 4. Draw a picture of us.
- 5. Draw/write 4 other things about us.
- 6. Extra: Make up a mini biography about us. Include illustrations/sketches of either one of us or things related to us. This could also be done as a pictorial biography for younger children.

## 🥳 Who Am I? Task Card J 🥸





#### Write and Do:

- 1. What is my name?
- 2. What do I do?
- 3. What programme am I on?
- 4. Draw a picture of me.
- 5. Draw/write 4 other things about me.
- 6. Extra: Make up a mini biography about me. Include illustrations/sketches of either me or things related to me. This could also be done as a pictorial biography for younger children.



## 🤴 Who Am I? Task Card K🥸





### Write and Do:

This may be done either in written form or orally or both, depending on the age and ability of the child.

- 1. What is our group name?
- 2. What do we do?
- 3. What programme are we on?
- 4. Draw a picture one of our characters.
- 5. Draw/write 4 other things about 1 of us.
- 6. Extra: Make up a mini biography about us. Include illustrations/sketches of either us or things related to us. This could also be done as a pictorial biography for younger children.

# **Who Am I? Task Card L**





### Write and Do:

- 1. What are our names?
- 2. What do we do?
- 3. What programme/movie are we on?
- 4. Draw a picture of one of us.
- 5. Draw/write 4 other things about 1 of us.
- 6. Extra: Make up a mini biography about us. Include illustrations/sketches of either one of us or things related to us. This could also be done as a pictorial biography for younger children.

# Who Am I? Task Card M 🥸





### Write and Do:

This may be done either in written form or orally or both, depending on the age and ability of the child.

- 1. What is my name?
- 2. What do I do?
- 3. What programme am I on?
- 4. Draw a picture of me.
- 5. Draw/write 4 other things about me.
- 6. Extra: Make up a mini biography about me. Include illustrations/sketches of either me or things related to me. This could also be done as a pictorial biography for younger children.

## Who Am I? Task Card N 🥸





#### Write and Do:

- 1. What is my name?
- 2. What do I do?
- 3. What programme am I on?
- 4. Draw a picture of me.
- 5. Draw/write 4 other things about me.
- 6. Extra: Make up a mini biography about me. Include illustrations/sketches of either me or things related to me. This could also be done as a pictorial biography for younger children.

# Who Am I? Task Card O











### Write and Do:

This may be done either in written form or orally or both, depending on the age and ability of the child.

- 1. What is my name?
- 2. What do I do?
- 3. What programme/movies am I on?
- 4. Draw a picture of me.
- 5. Draw/write 4 other things about me.
- 6. Extra: Make up a mini biography about me. Include illustrations/sketches of either me or things related to me. This could also be done as a pictorial biography for younger children.

## Who Am I? Task Card P®





### Write and Do:

- 1. What is my name?
- 2. What do I do?
- 3. What programme/movie am I on?
- 4. Draw a picture of me.
- 5. Draw/write 4 other things about me.
- 6. Extra: Make up a mini biography about me. Include illustrations/sketches of either me or things related to me. This could also be done as a pictorial biography for younger children.



# ho Am I? Task Card Q 🥄










#### Write and Do:

This may be done either in written form or orally or both, depending on the age and ability of the child.

- 1. What is my name?
- 2. What do I do?
- 3. What programme/movie am I on?
- 4. Draw a picture of me.
- 5. Draw/write 4 other things about me.
- 6. Extra: Make up a mini biography about me. Include illustrations/sketches of either me or things related to me. This could also be done as a pictorial biography for younger children.

# **Who Am I? Task Card R**





#### Write and Do:

- 1. What are our names?
- 2. What do we do?
- 3. What programme/movies are we on?
- 4. Draw a picture of one of us.
- 5. Draw/write 4 other things about us.
- 6. Extra: Make up a mini biography about us. Include illustrations/sketches of either one of us or things related to us. This could also be done as a pictorial biography for younger children.

## Who Am I? Task Card S 🥸






### Write and Do:

This may be done either in written form or orally or both, depending on the age and ability of the child.

- 1. What is my name?
- 2. What do I do?
- 3. What programme am I on?
- 4. Draw a picture of me.
- 5. Draw/write 4 other things about me.
- 6. Extra: Make up a mini biography about me. Include illustrations/sketches of either me or things related to me. This could also be done as a pictorial biography for younger children.

# **Who Am I? Task Card T**



#### Write and Do:

- 1. What is my name?
- 2. What do I do?
- 3. What programme am I on?
- 4. Draw a picture of me.
- 5. Draw/write 4 other things about me.
- 6. Extra: Make up a mini biography about me. Include illustrations/sketches of either me or things related to me. This could also be done as a pictorial biography for younger children.

# 4

## Who Am I NZ - A-T? Task Card Guide Sheet 😩



These task cards can be used at various levels and in different ways. However, they were initially written in addition to the second set "Who Am I NZ", which was written for the older children. Because a lot of the younger children would find the second set probably too hard, thus the reason this second set was made, to accommodate the younger / less able children in the class.

Most of the images/characters in this set have been used which most children will be aware of. However, there are a couple of cards which are based on older cartoons which the children may or may not know of. Older children and/or group buddy/oral discussions could be a possibility with those ones.

#### Some possibilities (although use them in any way that best suits you and your class) of using this set are:

- Oral discussions to answer the questions/ discuss the images
- Homework tasks/exercises (this could also be the case with the older children)
- Using them as a task where younger children match up/find answers from older children.
- Picture only quiz a bit like 'Snap' as a group/class oral activity
- A group works on a particular card together, then swap with others
- Children act out to others, the characters/images they are given on the cards
- The images are cut out to make a mobile, cartoon study poster, cartoon mask etc
- Children find other images related to the images on the cards (draw, magazines, picture books etc)
- Children are given a task of making up their own task cards based on other characters they know of but which are not included in these task cards.



### Who Am I NZ - A-T? Task Cards - ANSWERS



| Card<br># | Name / Character /Cartoon   | Card<br># | Name / Character /Cartoon  |
|-----------|---|-----------|--|
| A         | Mickey Mouse 🧩  | K         | Wiggles Wiggles  |
| В         | Blues Clues   | L         | Scooby Doo   |
| С         | Wombles (may not know as it's an older cartoon)                                     | M         | Atom Ant (may not know as it's an older cartoon)                     |
| D         | Hi 5 (Kellie, Charli, Tim, Kathleen,<br>Nathan, Chatterbox, Jup Jup)                | 2         | Bugs Bunny   |
| E         | Big Bird – Sesame Street 🧖  | 0         | Harry Potter   |
| F         | Jurassic Park   | Р         | King Kong  |
| G         | Ice Age (1 <sup>st</sup> image) (Scrat, Diego the Sabertooth)                       | Q         | Ice Age (2 <sup>nd</sup> image) (Sid the Sloth, Manfred The Mammoth) |
| Н         | Madagascar (1 <sup>st</sup> image) <del>                                     </del> | R         | Madagascar (2 <sup>nd</sup> image)                                   |
| I         | Cow and Chicken   | 5         | Barney the Dinosaur 🐃  |
| J         | SpongeBob Square Pants  | Т         | Clifford the Big Red Dog   |