
Contract A4 Booklets - Y0-2 - My Work Book 10

www.therelievingteacher.weebly.com (NZ).







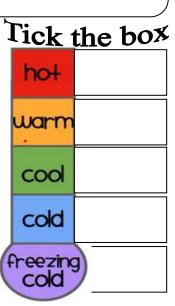


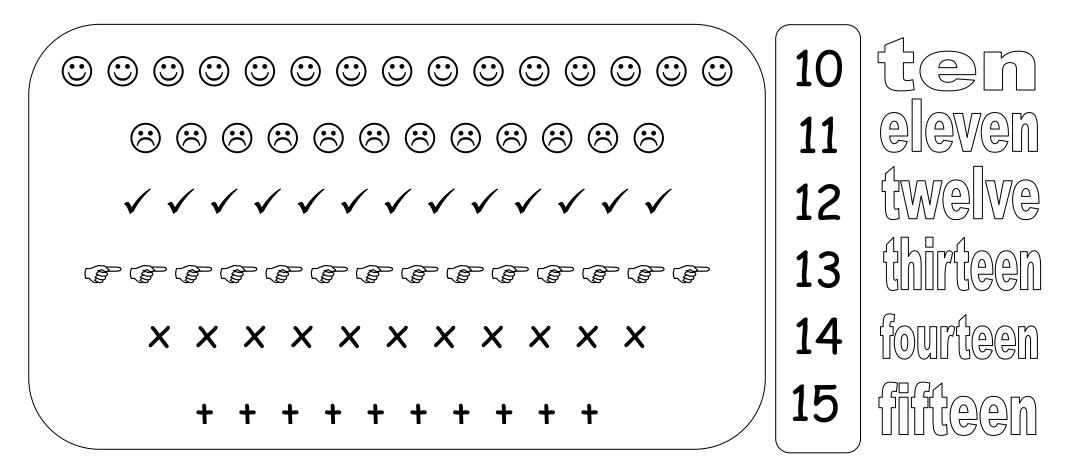


I go to

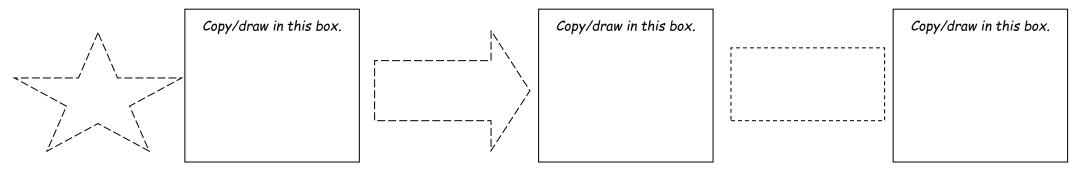


Tick the picture on the left. Then write the word above, and draw a picture below.






Trace the shapes, then draw/copy them in the boxes. Then colour them using different colours you know.




Letters and blends. Trace and copy.

| J | J | J | J | J | J | J | J | J |
|----|----|----|----|---|----|----|----|----|
| j | j | j | j | j | j | j | j | j |
| FR | FR | FR | FR | | fr | fr | fr | fr |
| | | | | | | | | |

Draw a picture which starts with the letter and blend. Then colour in the letter/blend.





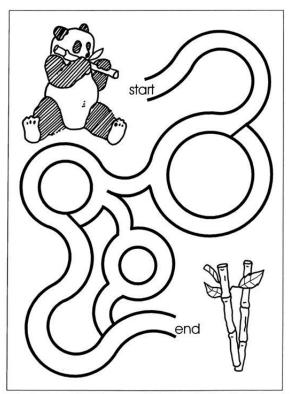
Size. Draw lines to the pictures.




Weight. Draw lines to the pictures.



Do the following activities



Can you color the panda's way to the bamboo?



Find the words or the letters of the words in the wordfind below.



Using words from Essential List 1.

Trace over, or colour in the words, and say them to yourself or someone.



im

my

fo

We

in

MY

fo

We

and

Colour in one of the images, or draw your own.

