Contract A4 Booklets - Y0-2 - My Work Book 11

www.therelievingteacher.weebly.com (NZ).







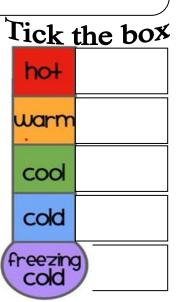


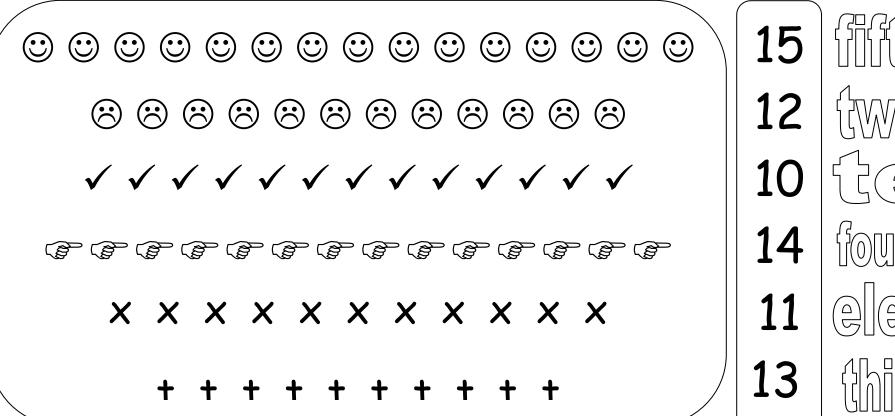


I go to



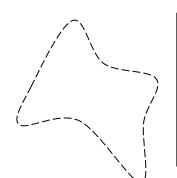
Tick any pictures on the left. Then write 1 of the words above, and draw a picture below.

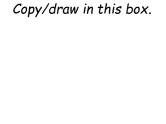


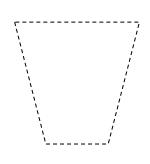



tourteen

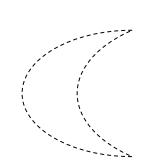
Trace the shapes, then draw/copy them in the boxes. Then colour them using different colours you know.











Copy/draw in this box.

<u>Letters and blends. Trace and copy.</u>

K

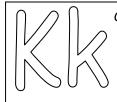
K

K

K

K

K



Colour the letters. Then write at least

2 words or draw 2 mini pictures.

K

K

K

K

<

k

Pr

Pr

Pr

pr

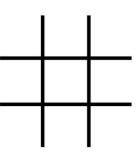
pr

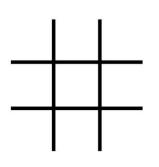



Colour the blend. Then write at least

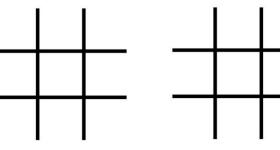
1 word or draw 1 mini picture.

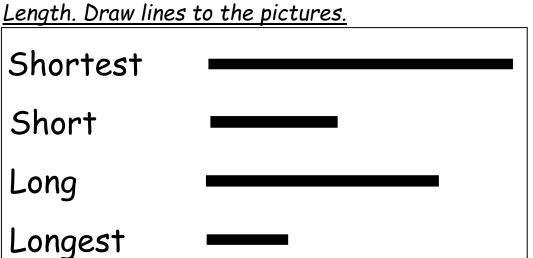








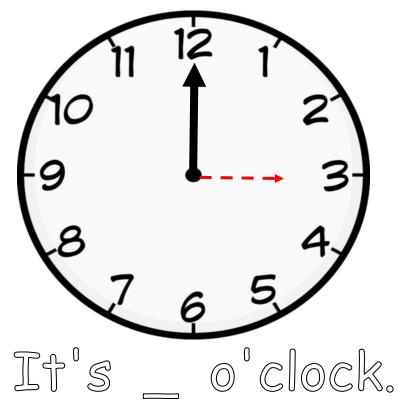






Temperature. Draw lines to the pictures.



Time: Draw 3 o'clock on the clock face.







<u>Using words from</u> Essential List 1.

Trace over, or colour in the words, and say them to yourself or someone.





my


10

WE


WE

and

Do the 3 activities.



Find the words <u>or</u> the letters of the words in the wordfind below.





red ham coat glove block



Colour in the picture, or draw your own.

