
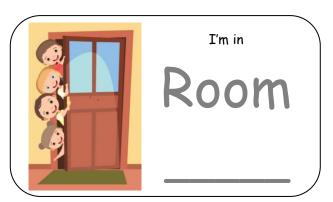
#### Contract A4 Booklets - Y0-2 - My Work Book 13

www.therelievingteacher.weebly.com (NZ).







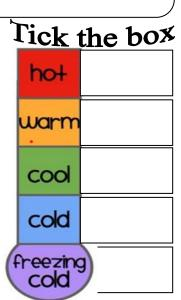





## I go to



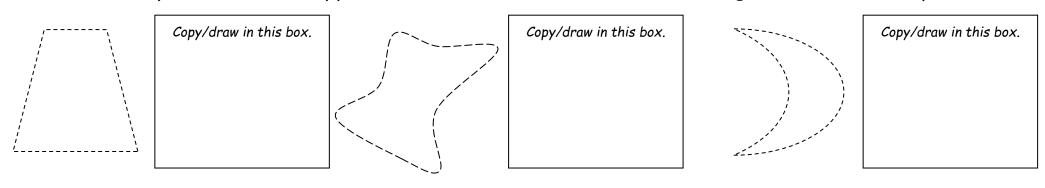
Tick any pictures on the left. Then write 1 of the words above, and draw a picture below.



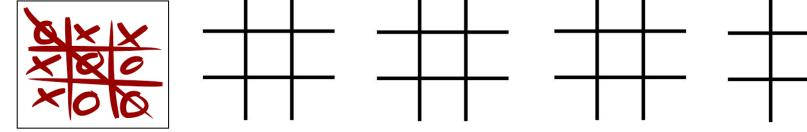


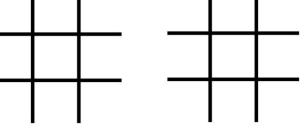
fourteen 

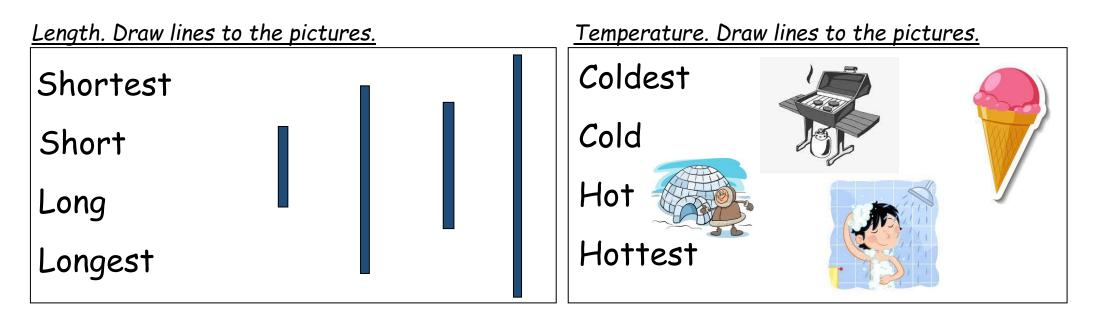
Trace the shapes, then draw/copy them in the boxes. Then colour them using different colours you know.





# Letters and blends. Trace and copy. Colour the letters. Then write at least 2 words or draw 2 mini pictures. Colour the blend. Then write at least 1 word or draw 1 mini picture.











### Using words from Essential List 1.

Trace over, or colour in the words, and say them to yourself or someone.





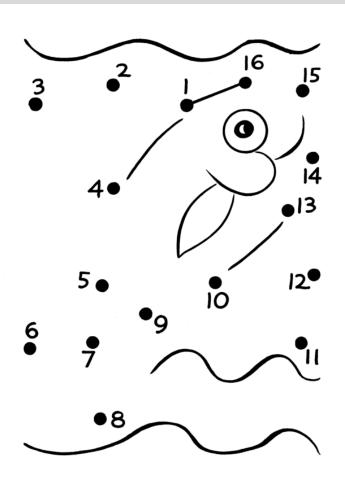


We

and


We

#### Do the 3 activities.



Find the words <u>or</u> the letters of the words in the wordfind below.

0	u	r	t	e	e	n	q
W	S	i	f	0	u	r	n
n	i	n	e	t	e	e	n
h	t	е	n	g	i	r	f
e	٧	e	n	t	e	e	n
	n h	n i h t	n i n h t e	n i n e h t e n	n i n e t h t e n g	n i n e t e h t e n g i	n i n e t e e h t e n g i r



## Colour in the picture, or draw your own.

