
Contract A4 Booklets - Y0-2 - My Work Book 15

www.therelievingteacher.weebly.com (NZ).







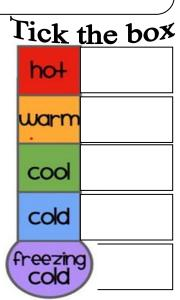


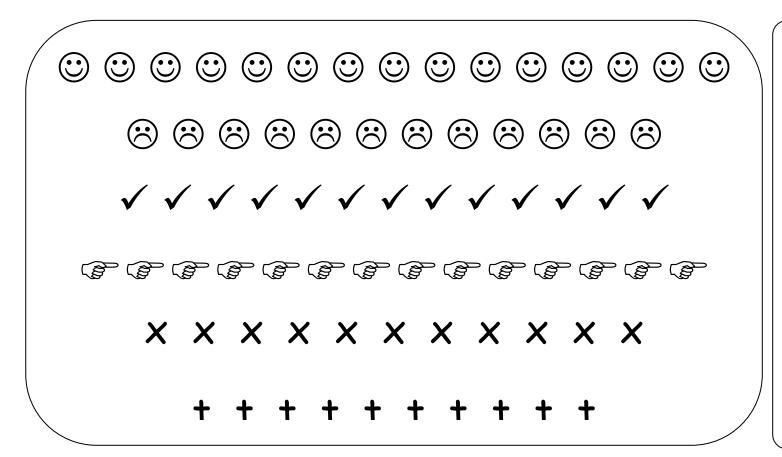


I go to



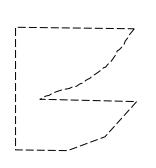
Tick any pictures on the left. Then write 1 of the words above, and draw a picture below.




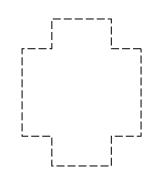



fourteem kwelve 14

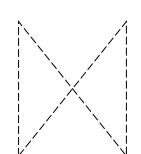
Trace the shapes, then draw/copy them in the boxes. Then colour them using different colours you know.











Copy/draw in this box.

Letters and blends. Trace and copy. Colour the letters. Then write at least 2 words or draw 2 mini pictures. Colour the blend. Then write at least 1 word or draw 1 mini picture.

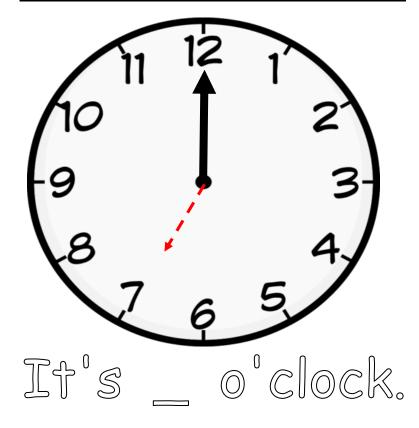
Length. Draw lines to the pictures.


Shortest
Short
Long
Longest


Temperature. Draw lines to the pictures.



Time: Draw 7 o'clock on the clock face.







Using words from Essential List 1.

Trace over, or colour in the words, and say them to yourself or someone.



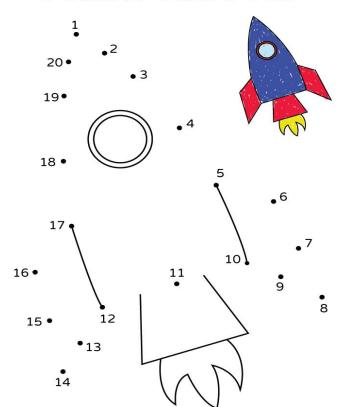


fo

and We

Do the 3 activities.

Conect the Dots

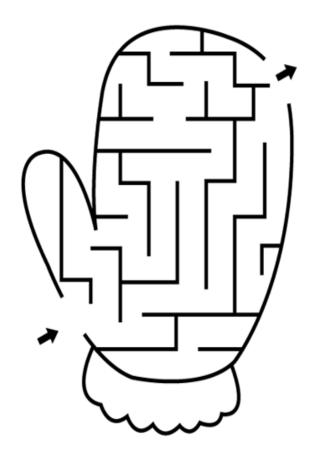


Find the words <u>or</u> the letters of the words in the wordfind below.

Animals you can find on a farm

Words in this puzzle may be found from by reading from left to right. Find all six words from the word list and circle them in puzzle. Have fun!





Colour in the picture, or draw your own.

