
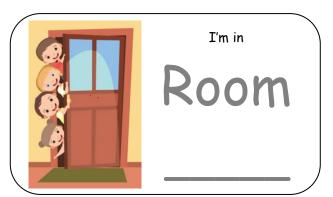
Contract A4 Booklets - Y0-2 - My Work Book 5 (2022)

www.therelievingteacher.weebly.com (NZ).













I go to

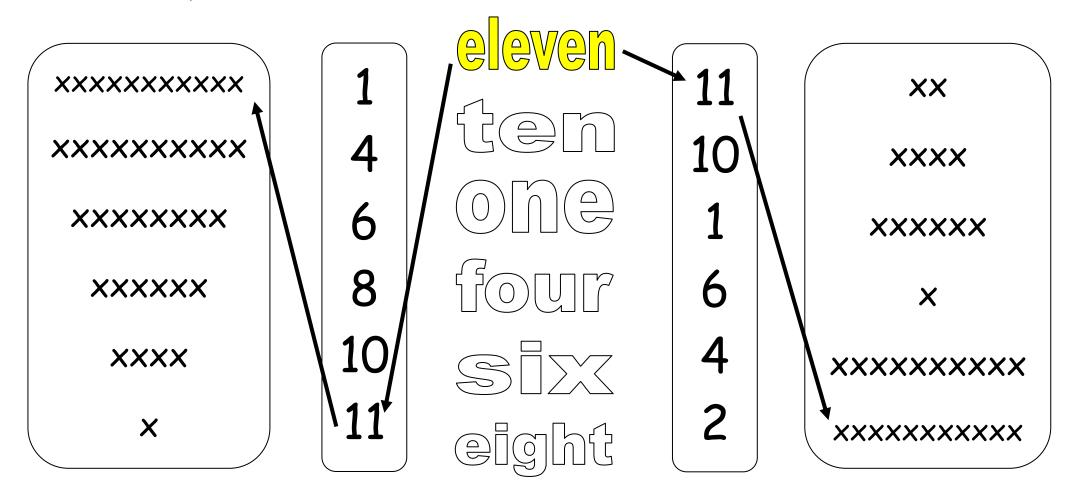


Tick the picture on the left. Then write the word above, and draw a picture below.

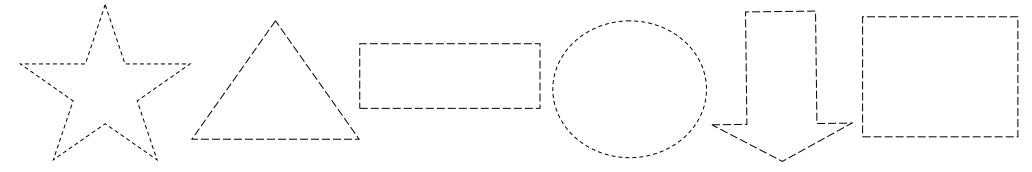


Monday Tuesday Wednesday Thursday Friday Saturday Sunday Today is Calendar The date is the The month is **Short Date** The year is 2022 Number Trace and copy 0 1 2 3 4 5 6 7 8 9 10 Put the numbers in order. 5 0 3 1 4 2 7 9 6 10

Number Words (trace, colour and match)




Trace the shapes. Then colour them using different colours you know.





	Letters an	nd blends.	Trace and	d copy.
--	------------	------------	-----------	---------

E	E	E	E	E	E	E	E	E
<u>e</u>	<u>e</u>	<u>e</u>	<u> </u>		<u> </u>	<u> </u>	<u> </u>	<u> </u>
Dr	Dr	Dr			dr	dr	dr	dr

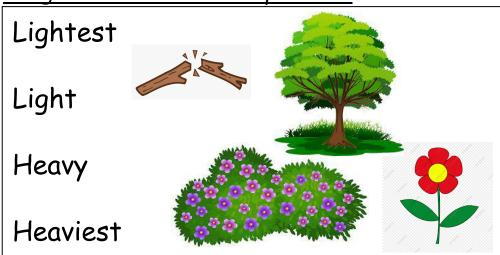
Draw a picture which starts with the letter and blend. Then colour in the letter/blend.



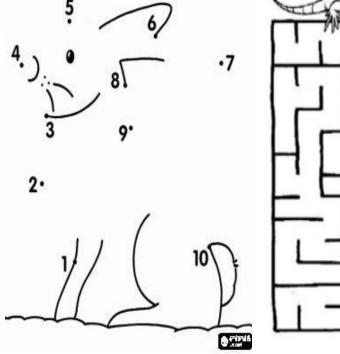


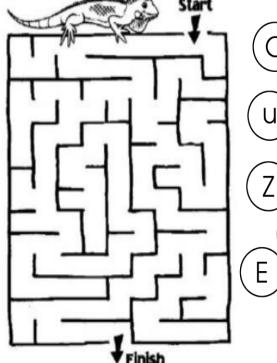



Weight. Draw lines to the pictures.












Find the words or the letters of the words in the wordfind below.



HINT: The first letter of the word begins with it's color!

red blue yellow green pink orange brown white

Colour in one of the images, or draw your own.

