Contract A4 Booklets - Y0-2 - My Work Book 8

www.therelievingteacher.weebly.com (NZ).







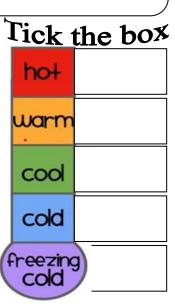


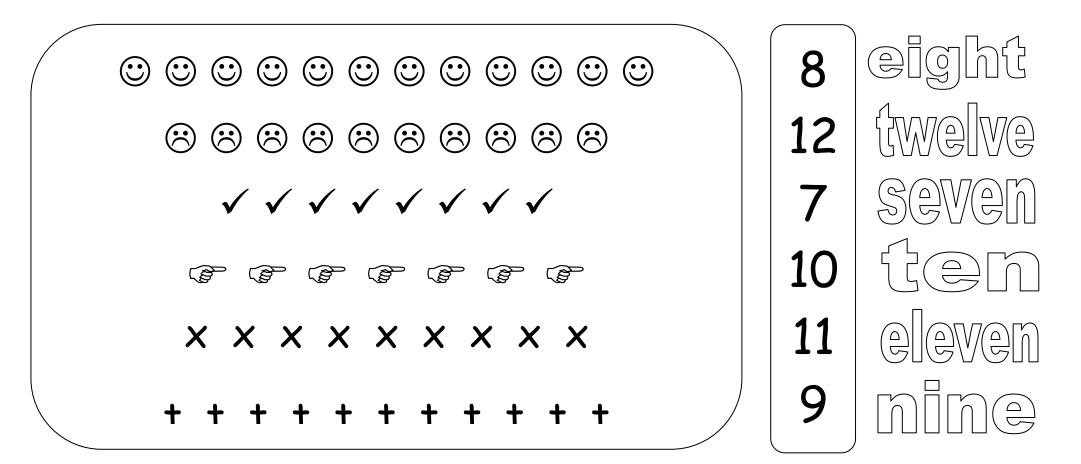


I go to

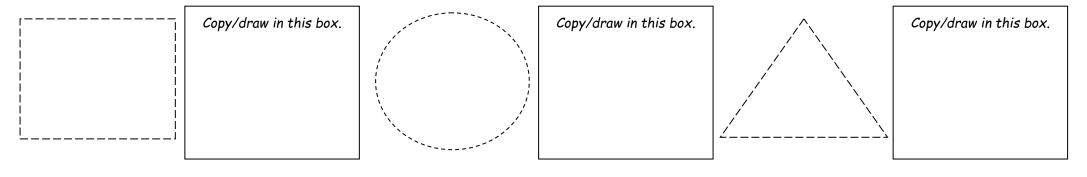


Tick the picture on the left. Then write the word above, and draw a picture below.

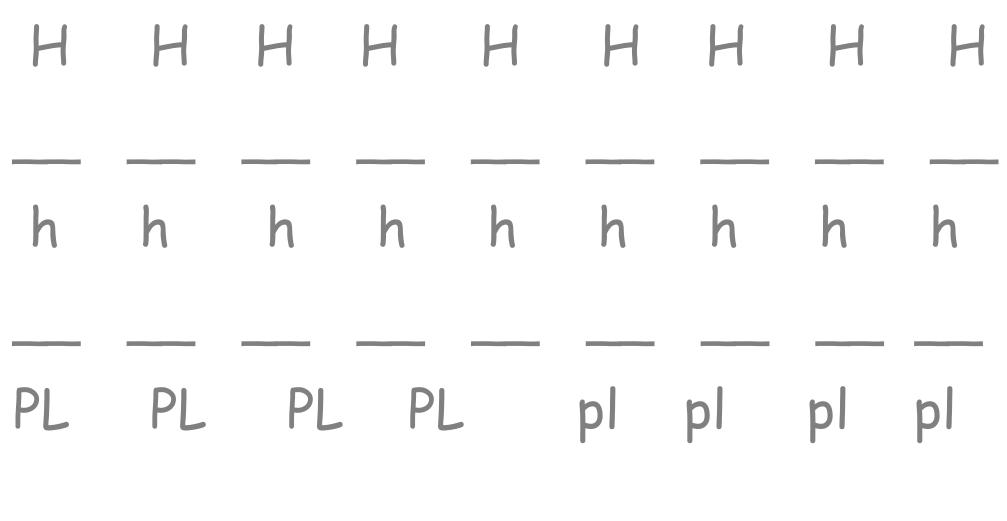





Trace the shapes, then draw/copy them in the boxes. Then colour them using different colours you know.



<u>Letters and</u>	blends.	Trace	and	сору.	
				• •	

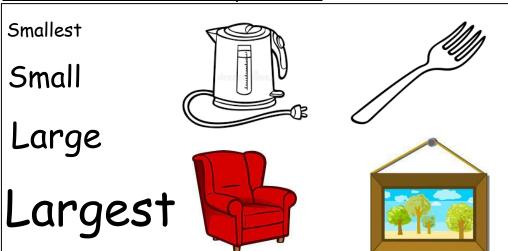


Draw a picture which starts with the letter and blend. Then colour in the letter/blend.

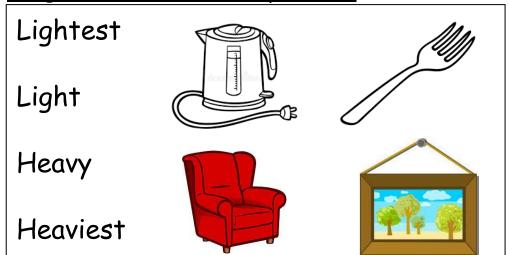





Size. Draw lines to the pictures.




Weight. Draw lines to the pictures.



Do the following activities





Find the words or the letters of the words in the wordfind below.



www.englishforkidz.com

Using words from Essential List 1.

Trace over, or colour in the words, and say them to yourself or someone.





the



Was

ĬŤ

the

Colour in one of the images, or draw your own.

