
Contract A4 Booklets - Y0-2 - My Work Book 9

www.therelievingteacher.weebly.com (NZ).









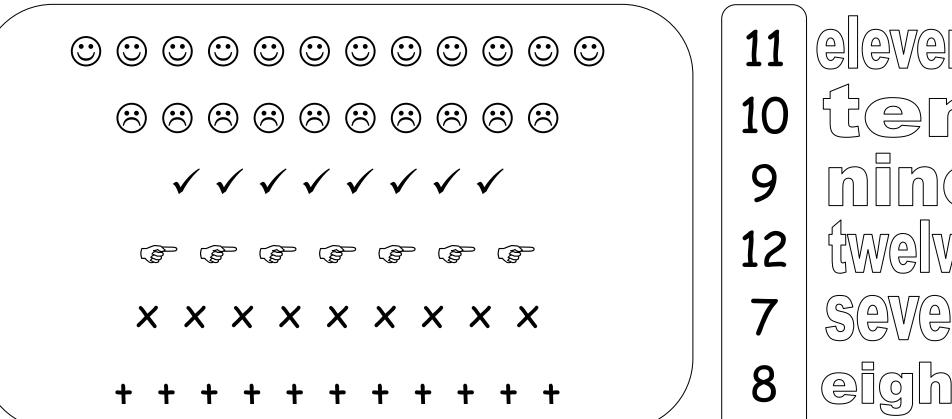


I go to



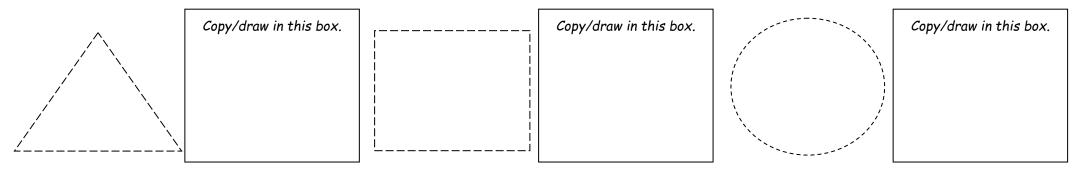
Tick the picture on the left. Then write the word above, and draw a picture below.

rick the box
hot
warm
cool
cold
freezing
cold




eleven

Trace the shapes, then draw/copy them in the boxes. Then colour them using different colours you know.



Letters and blends. Trace and copy.								
I	I	I	I	I	I	I	I	I
i	i	i	i	i	i	i	i	i
SM	SM	SM	SN		sm	sm	sm	sm
——— Draw a pictu	 ure which sto	arts with the	e letter and	= d blend.	Then colour	in the lette	 r/blend.	





Size. Draw lines to the pictures.

Smallest

Small

Large

Largest

Weight. Draw lines to the pictures.

Lightest

Light

Heavy

Heaviest












Do the following activities





Find the words or the letters of the words in the wordfind below.











Using words from Essential List 1.

Trace over, or colour in the words, and say them to yourself or someone.



the

if

 \mathbb{I}

Was

the

jf

Colour in one of the images, or draw your own.



